14-Jul-09 08:56 AM		NATIONAL SUMMARY OF MEATS GRADED (POUNDS IN THOUSANDS)								Page 1			
	Fiscal Year 20	08	TOTALS					09/30/07 TO 09/27/08					
BEEF													
						TOTAL	% OF	% OF TOTAL					
QUALITY GRADE	#1	#2	#3	#4	#5	QUALITY ONLY	QUALITY GRADED THIS PD	ALL QUALITY GRADED	STEER AND HEIFER OFFERED				
PRIME	3,460	78,488	264,579	97,925	21,367	111,594	577,414	2.8	2.6				
CHOICE	371,641	3,343,122	5,544,942	1,316,608	198,316	1,517,547	12,292,176	60.5	55.4				
SELECT	1,021,454	3,116,122	2,060,516	324,494	36,949	827,036	7,386,573	36.3	33.3				
STANDARD	16,288	28,585	10,974	2,617	493	2,877	61,834	0.3	0.3				
COMMERCIAL	0	166	787	643	121	8	1,724	0.0					
UTILITY	48	1,376	4,036	2,008	281	31	7,780	0.0					
CUTTER	0	0	0	0	0	0	0	0.0					
CANNER	0	0	0	0	0	0	0	0.0					
YIELD ONLY	246,281	313,193	188,480	35,575	6,454								
TOTAL YIELD GRADED THIS PERIOD	1,659,172	6,881,052	8,074,313	1,779,870	263,980								
% OF ALL													

1.4

43.3 95.1% of Federal Inspected Steer and Heifers offered represents total Steers and Heifers graded.

9.5

0.3% of Federal Inspected Cows offered represents total Cows graded.

36.9

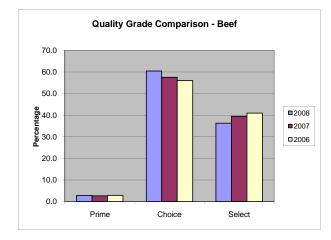
81.6% of Federal Inspected Beef offered represents total Beef (Steers, Heifers, and Cows) graded.

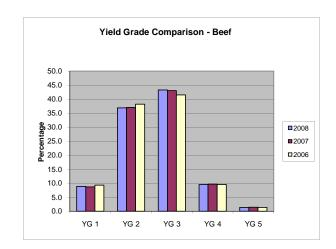
91.5% of Beef Quality graded (Prime, Choice, Select, Standard) of total Steers/Heifers offered.

84.0% of Beef Yield graded (1 - 5) of Steers/Heifers offered.

8.9

YIELD GRADED





Information Provided By: United States Department of Agriculture Agricultural Marketing Service Livestock and Seed Program Meat Grading and Certification Branch

14-Jul-09 NATIONAL SUMMARY OF MEATS GRADED Page 2 08:56 AM (POUNDS IN THOUSANDS) TOTALS Fiscal Year 2008 09/30/07 TO 09/27/08 LAMB AND MUTTON VEAL AND CALF YIELD GRADE TOTAL % OF ____ QUALITY QUALITY QUALITY TOTAL QUALITY ALL % GRADE GRADED QUALITY GRADE THIS PD #1 #2 #3 #4 #5 ONLY THIS PD GRADED PRIME 1,346 3.2 PRIME 5 1,970 5,679 2,711 802 0 11,167 8.9 CHOICE 40,208 95.8 CHOICE 5,416 37,317 54,608 14,063 2,971 0 114,376 GOOD 91.1 1.0 417 GOOD STANDARD 0 0 0 0 0 0 0 0.0 0 0.0 UTILITY 0 0 0 0 0 0 0 0.0 UTILITY 0 0.0 CULL 0 0 0 0 0 0 0.0 0 TOTAL 41,971 100.0

31.2% of Federal Veal and Calf offered represents total Veal and Calf graded.

TOTAL BULL/BULLOCK	0
TOTAL PORK	0

77.9% of Federal Inspected Lamb offered represents total Lambs Graded.

0

39,287

31.3

0

60,287

48.0

0

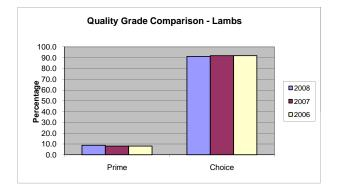
16,774

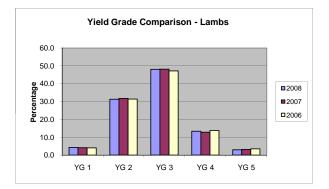
13.4

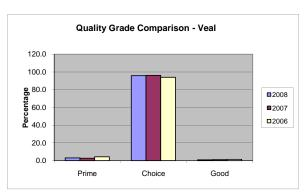
0

3,773

3.0







Information Provided By: United States Department of Agriculture Agricultural Marketing Service Livestock and Seed Program Meat Grading and Certification Branch

0

5,422

4.3

YIELD ONLY

TOTAL YIELD

GRADED THIS

% OF ALL YIELD GRADED

PERIOD

NATIONAL SUMMARY OF MEATS GRADED (NUMBER OF HEAD)

(NUMBER OF HEAD)									09/30/07 TO 09/27/08		
BEEF											
			YIELD GRADE				TOTAL	% OF	% OF TOTAL		
QUALITY						QUALITY	QUALITY	ALL	STEER AND		
GRADE	#1	#2	#3	#4	#5	ONLY	GRADED	QUALITY	HEIFER		
							THIS PD	GRADED	OFFERED		
PRIME	4,256	96,542	325,436	120,449	26,282	137,263	710,228	2.8%	2.6		
	4,256	96,542 4,112,093	525,436 6,820,367	1,619,449	26,262	1,866,607	15,119,572	60.4%	55.4		
SELECT	1,256,405	3,832,880	2,534,468	399,133	45,448	1,017,268	9,085,602	36.3%	33.3		
STANDARD	20,035	35,160	13,498	3,219	606	3,539	76,057	0.3%	0.3		
COMMERCIAL	0	271	1,287	1,051	198	13	2,820	0.0%			
UTILITY	79	2,250	6,600	3,284	459	50	12,722	0.0%			
CUTTER	0	0	0	0	0	0	0	0.0%			
CANNER	0	0	0	0	0	0	0	0.0%			
YIELD ONLY	302,929	385,232	231,833	43,758	7,938						
TOTAL YIELD											
GRADED THIS											
PERIOD	2,040,828	8,464,428	9,933,489	2,190,343	324,863						
% OF ALL											
YIELD GRADED	8.8%	36.8%	43.2%	9.5%	1.4%						

LAMB AND MUTTON									VEAL AND CALF				
QUALITY GRADE		Y	IELD GRADE			QUALITY ONLY	TOTAL QUALITY GRADED THIS PD	% OF ALL QUALITY GRADED					
	#1	#2	#3	#4	#5				QUALITY GRADE	TOTAL THIS PD	%		
									PRIME	8,480	3.2%		
PRIME	78	28,323	81,627	38,972	11,525	0	160,525	8.8%	CHOICE	253,332	95.7%		
CHOICE	77,860	536,422	784,976	202,152	42,704	0	1,644,114	91.1%	GOOD	2,629	0.9%		
GOOD	0	0	0	0	0	0	0	0.0%	STANDARD	0	0.0%		
UTILITY	0	0	0	0	0	0	0	0.0%	UTILITY	0	0.0%		
CULL	0	0	0	0	0	0	0	0.0%	TOTAL	264,441			
YIELD ONLY	0	0	0	0	0								
TOTAL YIELD GRADED THIS													
PERIOD	77,938	564,745	866,603	241,124	54,229								
% OF ALL YIELD GRADED	4.3%	31.2%	48.0%	13.3%	3.0%				TOTAL BULL/E TOTAL PORK	BULLOCK	0 2		

Information Provided By: United States Department of Agriculture Agricultural Marketing Service Livestock and Seed Program Meat Grading and Certification Branch