April
 FIVE WEEK TOTALS
 03/29/15 TO 05/02/15

| | | Υ | IELD GRADE | | TOTAL | % OF | % OF TOTAL | | |
|--------------------|--------|---------|------------|--------|-------|---------|------------|---------|-----------|
| QUALITY | | | | | | QUALITY | QUALITY | ALL | STEER AND |
| GRADE | #1 | #2 | #3 | #4 | #5 | ONLY | GRADED | QUALITY | HEIFER |
| | | | | | | | THIS PD | GRADED | OFFERED |
| PRIME | 167 | 4,449 | 16,337 | 4,891 | 892 | 63,761 | 90,496 | 5.4 | 5.0 |
| CHOICE | 20,365 | 117,034 | 157,742 | 31,546 | 3,215 | 901,034 | 1,230,937 | 73.1 | 67.9 |
| SELECT | 18,203 | 48,838 | 31,799 | 3,266 | 287 | 256,583 | 358,976 | 21.3 | 19.8 |
| STANDARD | 30 | 36 | 26 | 6 | 1 | 0 | 99 | 0.0 | 0.0 |
| COMMERCIAL | 0 | 62 | 227 | 140 | 26 | 0 | 455 | 0.0 | 0.0 |
| UTILITY | 8 | 535 | 1,324 | 529 | 61 | 0 | 2,458 | 0.1 | |
| CUTTER | 0 | 0 | 0 | 0 | 0 | 0 | 0 | 0.0 | |
| CANNER | 0 | 0 | 0 | 0 | 0 | 0 | 0 | 0.0 | |
| YIELD ONLY | 2,494 | 4,833 | 5,591 | 1,496 | 260 | | | | |
| TOTAL YIELD | | | | | | | | | |
| GRADED THIS | | | | | | | | | |
| PERIOD | 41,266 | 175,788 | 213,046 | 41,873 | 4,743 | | | | |
| % OF ALL | | | | | | | | | |
| YIELD GRADED | 8.7 | 36.9 | 44.7 | 8.8 | 1.0 | | | | |

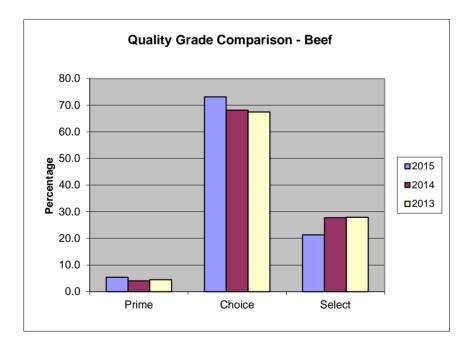
93.5% of Federal Inspected Steer and Heifers offered represents total Steers and Heifers graded.

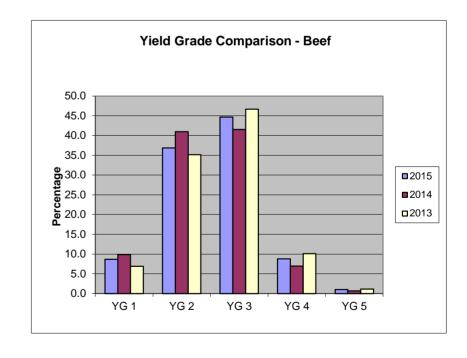
0.9% of Federal Inspected Cows offered represents total Cows graded.

79.5% of Federal Inspected Beef offered represents total Beef (Steers, Heifers, and Cows) graded.

92.7% of Beef Quality graded (Prime, Choice, Select, Standard) of total Steers/Heifers offered.

26.1% of Beef Yield graded (1 - 5) of Steers/Heifers offered.



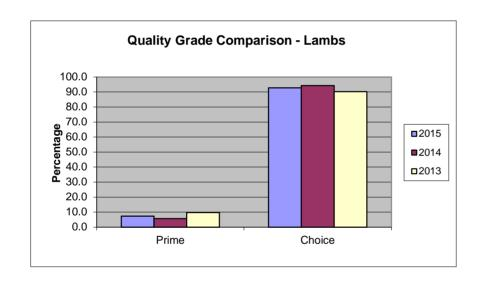


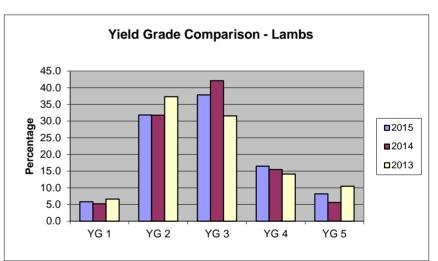
Information Provided By:
United States Department of Agriculture
Agricultural Marketing Service
Livestock, Poultry and Seed Program
Quality Assessment Division

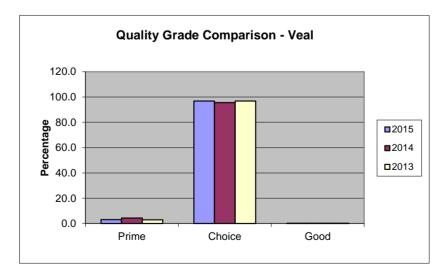
April FIVE WEEK TOTALS 03/29/15 TO 05/02/15

| LAMB AND MUTTO | N | | | | | | | | VEAL AND CA | ALF | |
|--------------------------------------|------------|---------------|---------------|---------------|------------|-----------------|------------------------------|--------------------------|--|------------------|-------|
| | | Y | IELD GRADE | | | | TOTAL | % OF | | | |
| QUALITY GRADE | #1 | #2 | #3 | #4 | #5 | QUALITY ONLY | QUALITY GRADED THIS PD | ALL QUALITY GRADED | QUALITY GRADE | TOTAL THIS PD | % |
| | | | | | | | | | PRIME | 103 | 3.1 |
| PRIME | 6 | 94 | 222 | 181 | 142 | 0 | 646 | 7.3 | CHOICE | 3,221 | 96.8 |
| CHOICE | 504 | 2,721 | 3,127 | 1,278 | 577 | 0 | 8,206 | 92.7 | GOOD | 3 | 0.1 |
| GOOD | 0 | 0 | 0 | 0 | 0 | 0 | 0 | 0.0 | STANDARD | 0 | 0.0 |
| UTILITY | 0 | 0 | 0 | 0 | 0 | 0 | 0 | 0.0 | UTILITY | 0 | 0.0 |
| CULL | 0 | 0 | 0 | 0 | 0 | 0 | 0 | 0.0 | | | |
| | | | | | | | | | TOTAL | 3,327 | 100.0 |
| YIELD ONLY TOTAL YIELD GRADED THIS | 0 | 0 | 0 | 0 | 0 | | | | 45.6% and Calf offere total Veal and | • | |
| % OF ALL YIELD GRADED | 510 5.8 | 2,815 31.8 | 3,349 37.8 | 1,459 16.5 | 719 8.1 | | | | TOTAL BULL/ TOTAL PORK | | 0 |

63.6% of Federal Inspected Lamb offered represents total Lambs Graded.







Information Provided By:
United States Department of Agriculture
Agricultural Marketing Service
Livestock, Poultry and Seed Program
Quality Assessment Division

NATIONAL SUMMARY OF MEATS GRADED (NUMBER OF HEAD)

| April | | | | | | | | | 03/29/15 TO 05 | 5/02/15 | |
|---|-----------------------------|---------------------------------|---------------------------------|---------------------------------|--------------------------------|-----------------|---|---|---|--|-----------------|
| BEEF | | | | | | | | | | | |
| QUALITY | | | IELD GRADE | | | QUALITY | TOTAL QUALITY | % OF ALL | % OF TOTAL STEER AND | | |
| GRADE | #1 | #2 | #3 | #4 | #5 | ONLY | GRADED THIS PD | QUALITY GRADED | HEIFER OFFERED | | |
| PRIME | 197 | 5,250 | 19,277 | 5,771 | 1,052 | 75,237 | 106,784 | 5.4% | 5.0 | | |
| CHOICE | 24,030 | 138,099 | 186,134 | 37,224 | 3,794 | 1,063,208 | 1,452,489 | 73.1% | 67.9 | | |
| SELECT | 21,479 | 57,628 | 37,522 | 3,854 | 339 | 302,765 | 423,587 | 21.3% | 19.8 | | |
| STANDARD | 35 | 43 | 31 | 7 | 1 | 0 | 117 | 0.0% | 0.0 | | |
| COMMERCIAL | 0 | 95 | 347 | 214 | 40 | 0 | 696 | 0.0% | | | |
| JTILITY | 12 | 819 | 2,026 | 809 | 94 | 0 | 3,760 | 0.2% | | | |
| CUTTER | 0 | 0 | 0 | 0 | 0 | 0 | 0 | 0.0% | | | |
| CANNER | 0 | 0 | 0 | 0 | 0 | 0 | 0 | 0.0% | | | |
| YIELD ONLY | 2,943 | 5,703 | 6,597 | 1,765 | 307 | | | | | | |
| TOTAL YIELD GRADED THIS | | | | | | | | | | | |
| PERIOD | 48,696 | 207,637 | 251,934 | 49,644 | 5,627 | | | | | | |
| % OF ALL YIELD GRADED | 8.6% | 36.8% | 44.7% | | | | | | | | |
| | 0.070 | | | 0.070 | 1.0% | | | | | | |
| | | | | 8.8% | 1.0% | | | | | | |
| AMB AND MUTTO | DN . | | | 0.0% | 1.0% | | | | VEAL AND CAI | LF | |
| | DN . | | IELD GRADE | 0.076 | 1.0% | QUALITY | TOTAL QUALITY | % OF | | | % |
| _AMB AND MUTTO QUALITY GRADE | DN | | | #4 | #5 | QUALITY ONLY | TOTAL QUALITY GRADED THIS PD | % OF ALL QUALITY GRADED | VEAL AND CAI QUALITY GRADE | LF TOTAL THIS PD | % |
| QUALITY GRADE | #1 | Y | IELD GRADE #3 | #4 | #5 | ONLY | QUALITY GRADED THIS PD | ALL QUALITY GRADED | QUALITY GRADE PRIME | TOTAL THIS PD | 3. |
| QUALITY GRADE PRIME | #1 | #2 1,321 | #3 3,111 | #4 2,535 | #5 1,995 | ONLY 0 | QUALITY GRADED THIS PD | ALL QUALITY GRADED 7.3% | QUALITY GRADE PRIME CHOICE | TOTAL THIS PD 554 17,316 | 3. 96. |
| QUALITY GRADE PRIME CHOICE | #1 82 7,062 | #2 1,321 38,103 | #3 3,111 43,794 | #4 2,535 17,893 | #5 1,995 8,079 | ONLY 0 0 | QUALITY GRADED THIS PD 9,044 114,931 | ALL QUALITY GRADED 7.3% 92.7% | QUALITY GRADE PRIME CHOICE GOOD | TOTAL THIS PD 554 17,316 18 | 3. 96. 0. |
| QUALITY GRADE PRIME CHOICE GOOD | #1 82 7,062 0 | #2 1,321 38,103 0 | #3 3,111 43,794 0 | #4 2,535 17,893 0 | #5 1,995 8,079 0 | ONLY 0 0 0 0 | QUALITY GRADED THIS PD 9,044 114,931 0 | ALL QUALITY GRADED 7.3% 92.7% 0.0% | QUALITY GRADE PRIME CHOICE GOOD STANDARD | TOTAL THIS PD 554 17,316 18 0 | 3. 96. 0. |
| OUALITY BRADE PRIME CHOICE GOOD JTILITY | #1 82 7,062 0 | #2 1,321 38,103 0 0 | #3 3,111 43,794 0 | #4 2,535 17,893 0 | #5 1,995 8,079 0 | ONLY 0 0 0 0 0 | QUALITY GRADED THIS PD 9,044 114,931 0 | ALL QUALITY GRADED 7.3% 92.7% 0.0% 0.0% | QUALITY GRADE PRIME CHOICE GOOD | TOTAL THIS PD 554 17,316 18 | 3. 96. 0. |
| QUALITY GRADE PRIME CHOICE GOOD JTILITY CULL | #1 82 7,062 0 0 | 1,321 38,103 0 0 | #3 3,111 43,794 0 0 | #4 2,535 17,893 0 0 | #5 1,995 8,079 0 0 | ONLY 0 0 0 0 | QUALITY GRADED THIS PD 9,044 114,931 0 | ALL QUALITY GRADED 7.3% 92.7% 0.0% | QUALITY GRADE PRIME CHOICE GOOD STANDARD | TOTAL THIS PD 554 17,316 18 0 | 3. 96. 0. |
| QUALITY GRADE PRIME CHOICE GOOD JTILITY CULL | #1 82 7,062 0 | #2 1,321 38,103 0 0 | #3 3,111 43,794 0 | #4 2,535 17,893 0 | #5 1,995 8,079 0 | ONLY 0 0 0 0 0 | QUALITY GRADED THIS PD 9,044 114,931 0 | ALL QUALITY GRADED 7.3% 92.7% 0.0% 0.0% | QUALITY GRADE PRIME CHOICE GOOD STANDARD UTILITY | TOTAL THIS PD 554 17,316 18 0 | 3. 96. 0. |
| QUALITY | #1 82 7,062 0 0 | 1,321 38,103 0 0 | #3 3,111 43,794 0 0 | #4 2,535 17,893 0 0 | #5 1,995 8,079 0 0 | ONLY 0 0 0 0 0 | QUALITY GRADED THIS PD 9,044 114,931 0 | ALL QUALITY GRADED 7.3% 92.7% 0.0% 0.0% | QUALITY GRADE PRIME CHOICE GOOD STANDARD UTILITY | TOTAL THIS PD 554 17,316 18 0 | 3. 96. 0. |

% OF ALL

YIELD GRADED

5.8%

31.8%

37.8%

16.5%

8.1%

TOTAL BULL/BULLOCK

TOTAL PORK

0