# NOP Instruction 2612: Recommended Penalties for Violations of Specific Regulatory Requirements

**USDA** 

**ORGANIC** 

January 15, 2013

ACA Training – Orlando, FL

USDA Agricultural Marketing Service

National Organic Program



## **Today's Training Objectives**



- Describe the Penalty Matrix instruction
- Discuss how to use the Penalty Matrix
- Use hands-on practice scenarios to apply the Penalty Matrix

#### **Training Session Road Map**



- The Development History and Purpose of the Penalty Matrix
- The Penalty Matrix Life Cycle
- The Format of the Penalty Matrix
- How to Use the Penalty Matrix
- Working with the Penalty Matrix: Case scenarios group exercise

## **Penalty Matrix Development History**

- October 2003: NOSB Certification, Accreditation, and Compliance Committee prepared a draft Penalty Matrix
- Certifying agents consistently ask for more guidance about recommended penalties for violation classes and categories
- NOP accreditation audits and appeals found inconsistency in how certifiers identify noncompliances and take adverse actions
  - Some certifiers moving to combined notices/revocation when findings do not warrant
  - Some certifiers not issuing NONCs when they should
  - Some auditors thought that all findings led to a noncompliance

**ORGANIC** 

#### **Penalty Matrix Purpose**



- Clarify that NONCs do not need to be issued for minor issues/conditions for continued certification
  - Supports concept of continual improvement
- Help certifying agents distinguish between minor issues and noncompliances
- Increase consistency in the penalties issued for violations of the USDA organic regulations
- Help distinguish between conditions that lead to suspension versus revocation.

## **Penalty Matrix Life Cycle**

- USDA ORGANIC
- Instructions were utilized because the target audience are accredited certifiers, and instructions are more easily revised than guidance documents
- NOP Instruction 2612 was released on September 20, 2012
  - Purpose is to help certifying agents and the NOP be more consistent, and
  - Supports continual improvement and progressive corrective action

#### **Penalty Matrix Life Cycle**



 Penalty Matrix 2612-1 is under review and will be revised later this year

Input from certifiers is requested

Please send your input to your accreditation manager

#### **Matrix Format**

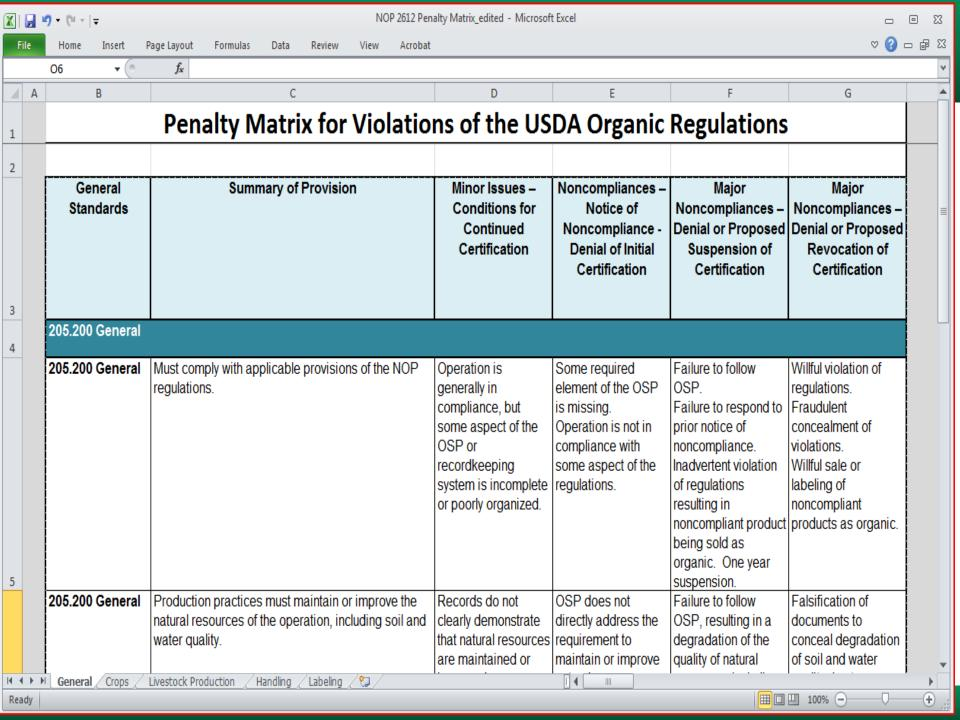


- Five sections that correspond to regulatory sections:
  - (1) general;
  - (2) crops;
  - (3) livestock production;
  - (4) handling; and
  - (5) labeling.

#### **Matrix Format**

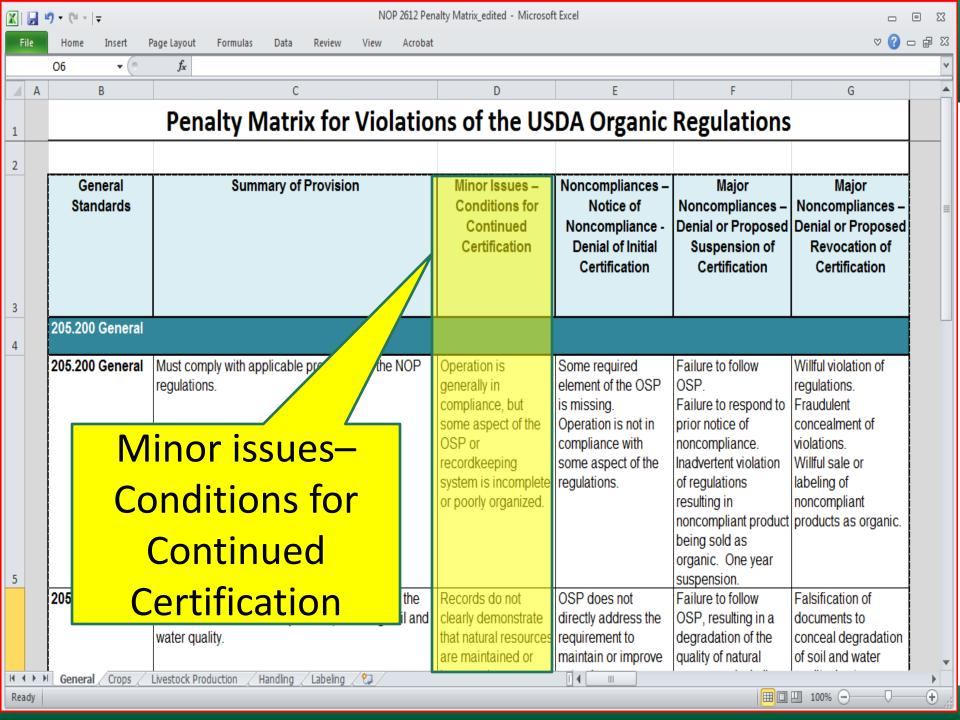


- Six columns help describe how serious a specific violation is:
  - (1) CFR citation;
  - (2) paraphrased regulatory requirements;
  - (3) minor issues conditions for continued certification;
  - (4) noncompliance Notice of Noncompliance (NONC) denial of initial certification;
  - (5) major noncompliance denial or proposed suspension of certification; and
  - (6) major noncompliance denial or proposed revocation of certification.



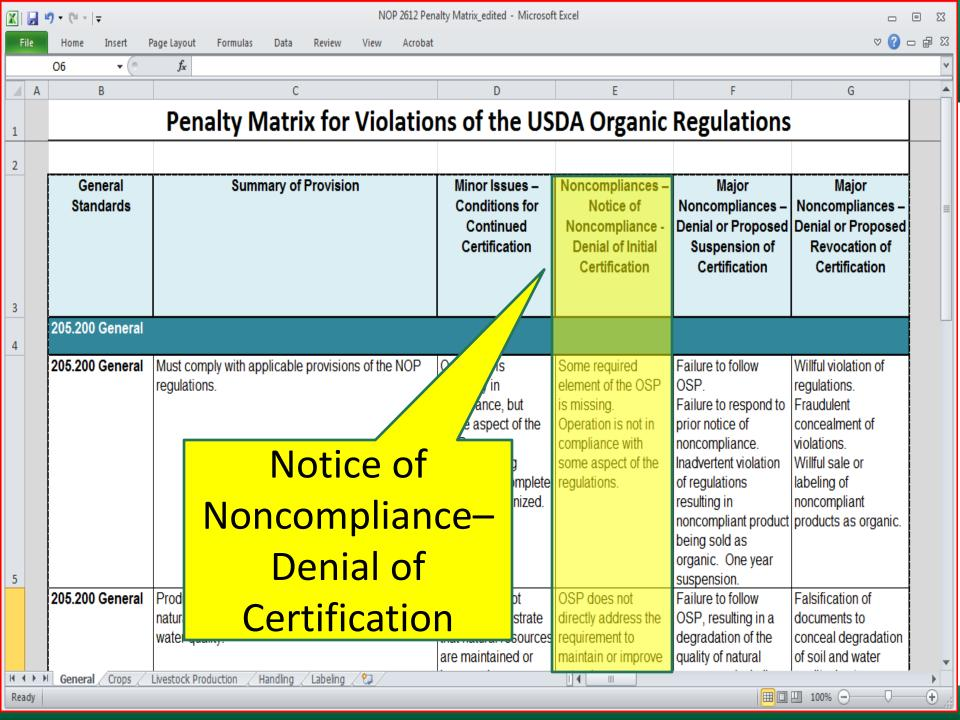


- Minor Issue Conditions for Continued Certification
  - Requires time-specified correction
  - Does not preclude certification
  - Does not require reporting to the NOP Appeals
     Team
  - Focus is on progressive corrective action and continuous improvement
  - Examples: lack of organized records; minor paperwork errors





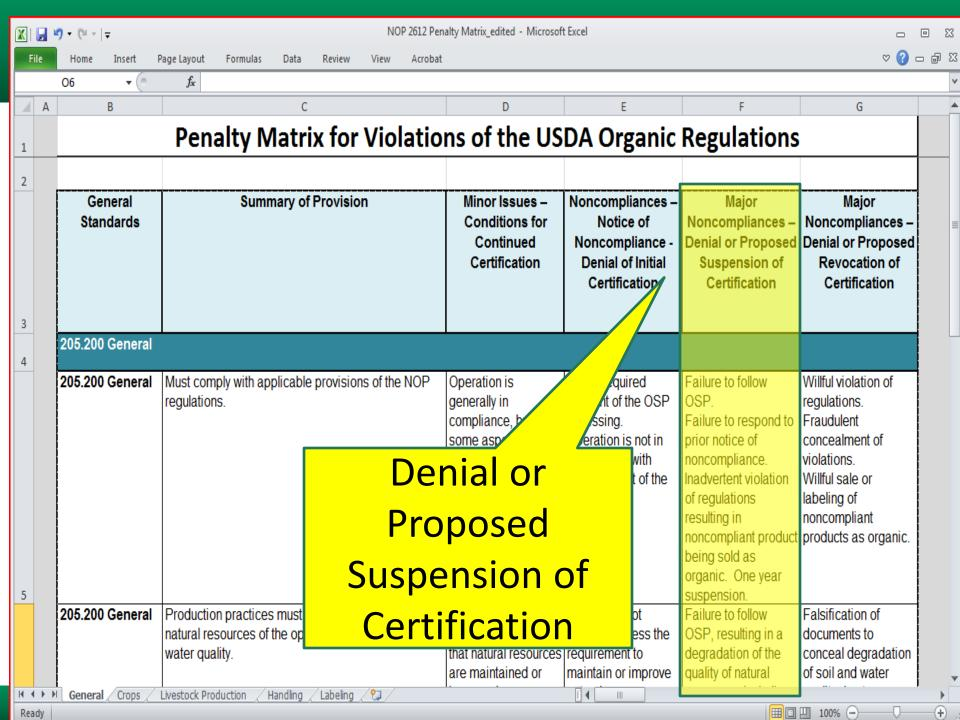
- Noncompliance Notice of Noncompliance (NONC) – Denial of Initial Certification
  - Violation is correctable
  - Applicant for certification: violation requires corrective action before issuance of certification
  - Certified operation: violation requires
    - Time-specified corrective action
    - Issuance of NONC
    - Reporting to NOP Appeals Team
  - Examples: use of nonorganic seed without determining commercial availability of organic seed; failure to submit formula and label for review prior to sale





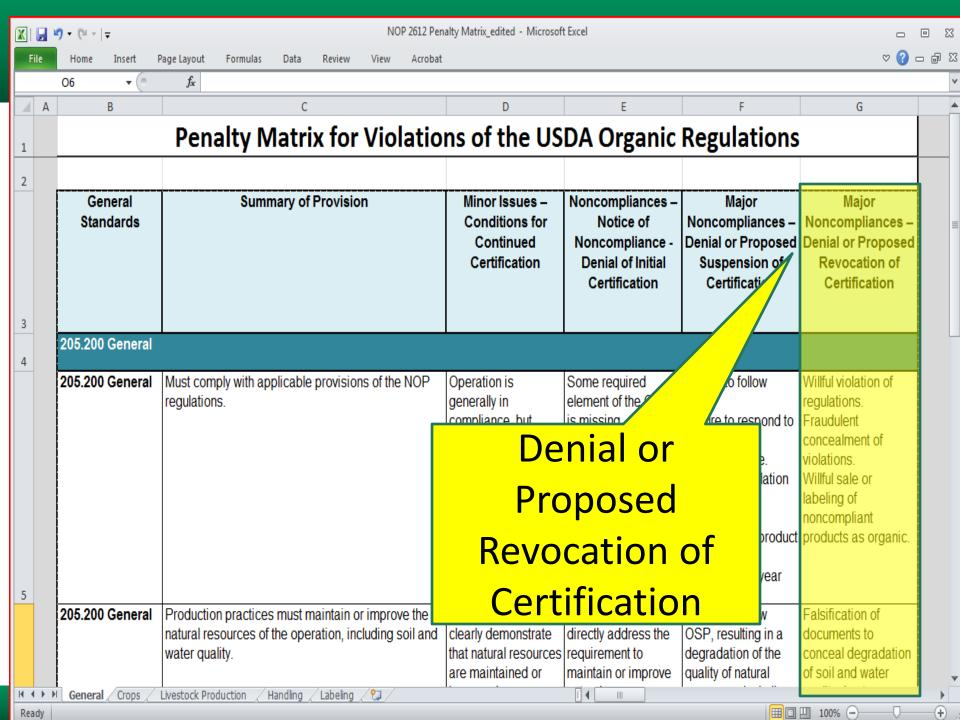
- Major Noncompliance Denial or Proposed Suspension of Certification
  - Violation affects integrity of organic system or product (violation is not correctable)
  - Applicant for certification: Issuance of combined NONC and Notice of Denial
  - Certified operation: violation requires:
    - Issuance of combined NONC and Notice of Proposed Suspension
    - Reporting to NOP Appeals Team
  - Examples: application of prohibited substance; use of conventional ingredient instead of organic

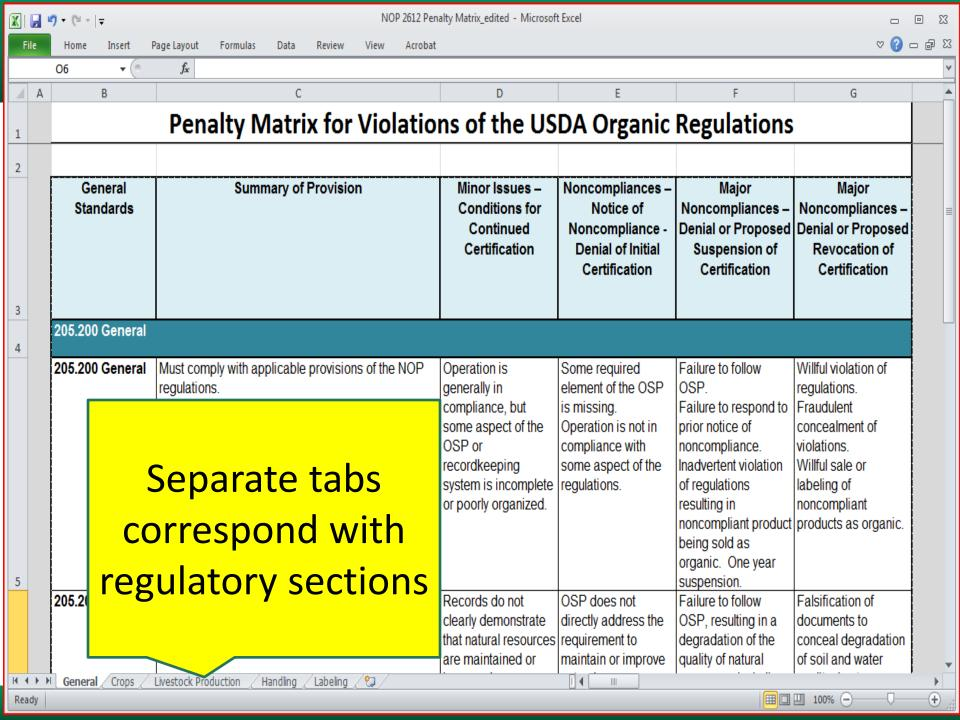
NOTE: Failure to resolve previous noncompliance also results in Notice of Proposed Suspension

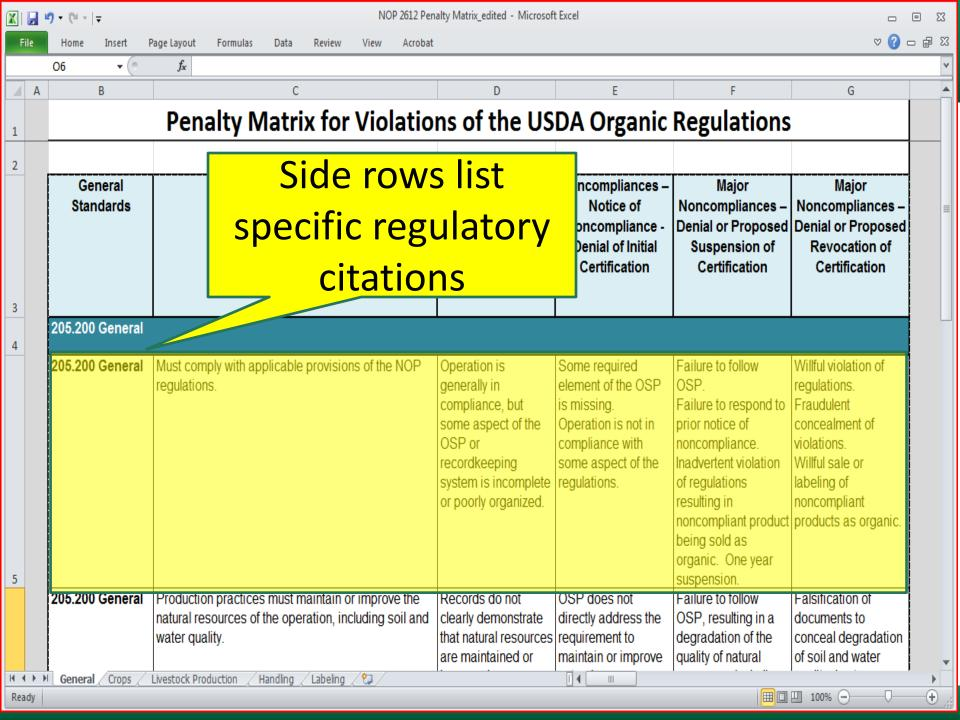


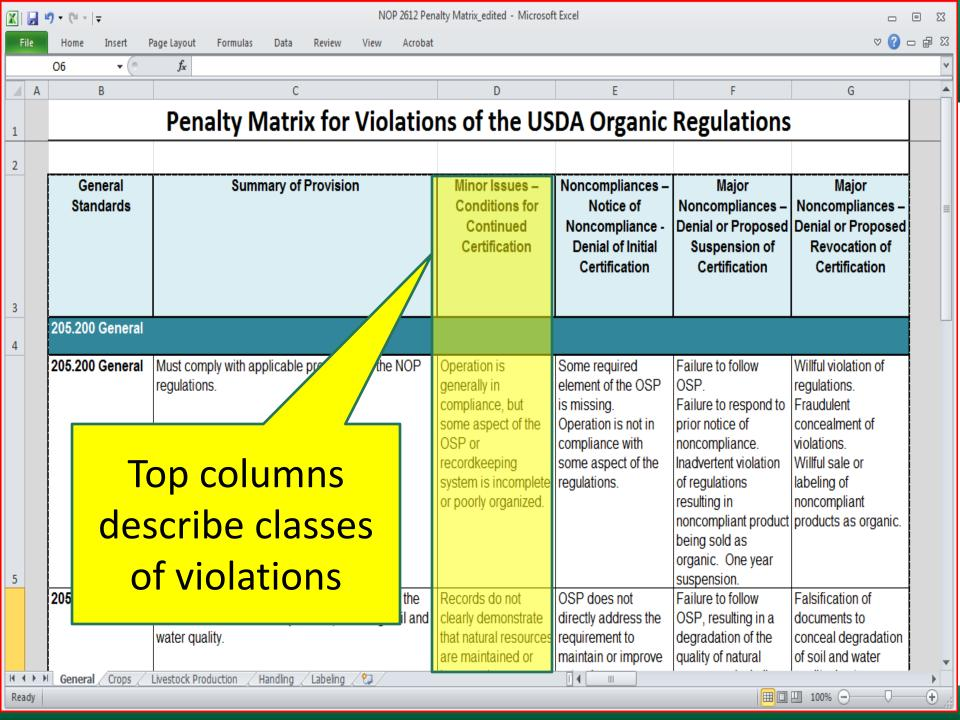


- Major Noncompliance Denial or Proposed Revocation of Certification
  - Violation is egregious and willful, and may include fraud and/or falsification of records
  - Applicant for certification: Issuance of combined NONC and Notice of Denial
  - Certified operation: violation requires:
    - Issuance of combined NONC and Notice of Proposed Revocation
    - Reporting to NOP Appeals Team and NOP for possible civil penalties
  - Examples: knowingly using prohibited substances;
     willful sale of conventional products as organic









## **Penalty Matrix: How It Is Used**



 The purpose of the Penalty Matrix is to promote consistency in adverse actions and other certification decisions across certifying agents

 Each adverse action and certification decision situation is unique

## Penalty Matrix: How It Is Used



The Penalty Matrix is not exhaustive

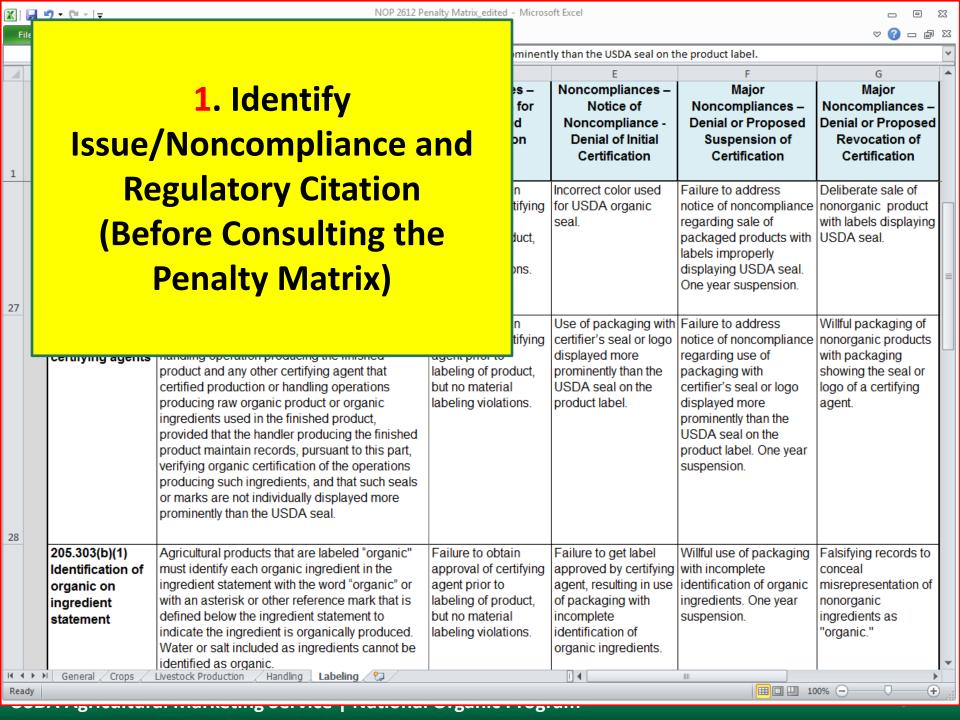
 Align specific cases against examples in the Penalty Matrix

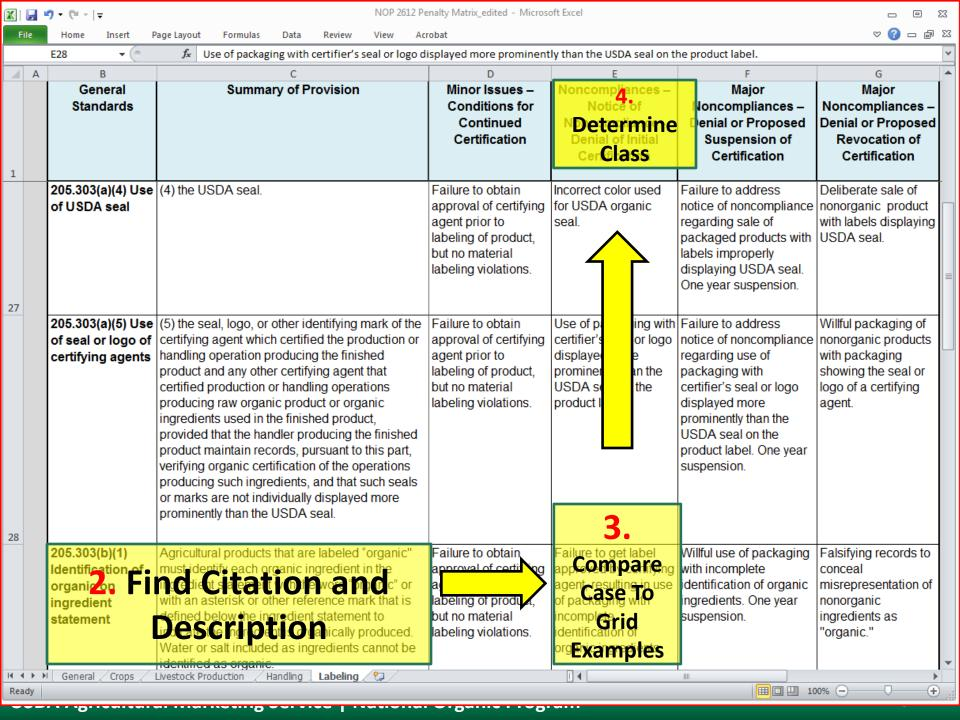
 If you have questions or comments about the Penalty Matrix, contact your Accreditation Manager

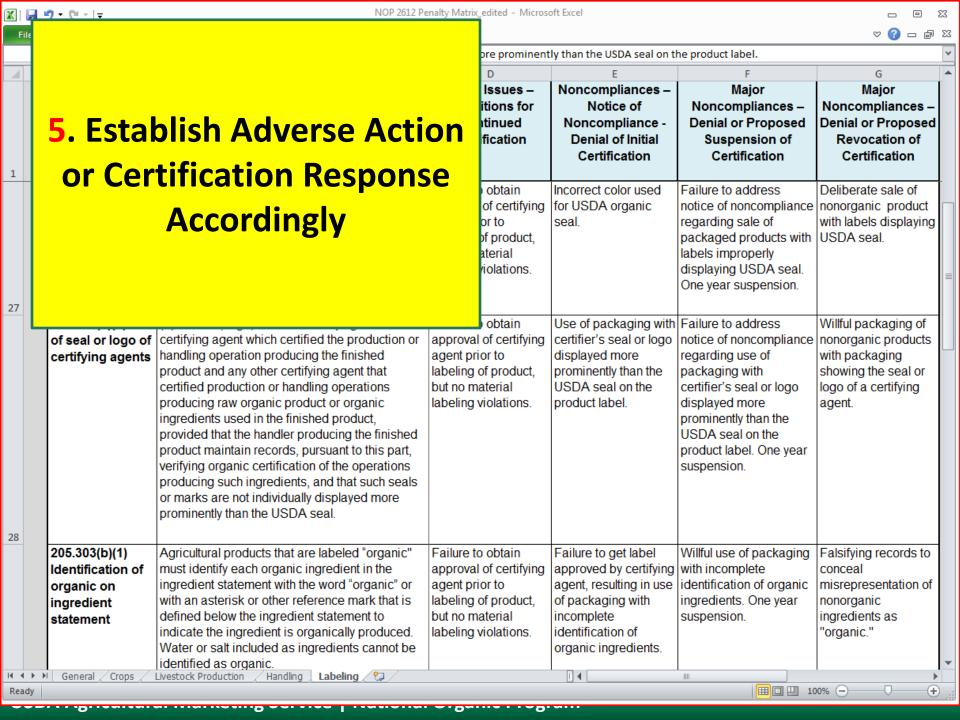
#### **Steps for Using the Matrix**



- Identify the issue or noncompliance and the regulatory citation
- 2. Find the citation and description in the Penalty Matrix
- Compare your case against examples in the grid
- 4. Determine which class the issue or violation belongs to
- 5. Establish certification response accordingly







#### **Steps for Using the Matrix**



- Identify the issue or noncompliance and the regulatory citation
- 2. Find the citation and description in the Penalty Matrix
- Compare your case against examples in the grid
- 4. Determine which class the issue or violation belongs to
- 5. Establish certification response accordingly

#### **Case Scenario Exercises**



- Form groups of 5 members each and introduce yourselves.
  - Groups should have cross-certifier representation
  - 1-2 members of your group needs access to a copy of the Penalty Matrix
  - NOP will give you a list of scenarios
- Choose 2 scenarios from the provided list to work as a group
  - Or, choose a scenario provided by a group member
- Make assumptions to follow the 5 steps.
- Record assumptions and log how they impact your group's decision.

#### **Recap: Steps for Using the Matrix**



- Identify the issue or noncompliance and the regulatory citation
- 2. Find the citation and description in the Penalty Matrix
- Compare your case against examples in the grid
- 4. Determine which class the issue or violation belongs to
- 5. Establish certification response accordingly

#### **Case Scenario Exercises**



- What factual assumptions did you need to make it order to work the five steps?
- What surprised you about this decisionmaking process?
- What worked well in this decisionmaking process?
- What advice would you have for someone else planning to use the Penalty Matrix to make a certification determination?

## **Summary: NOP Penalty Matrix**



- Goal is to increase consistency in adverse actions and other certification determinations
- The primary purpose is to distinguish minor issues from noncompliances and not require NONCs for every finding
- Penalty Matrix is a living, collaborative tool and we are looking for input to make the next version align with the goals of sound and sensible certification