20-Feb-15 04:19 PM			٦	NATIONAL SUI (POUND	Page 1					
J	anuary			F	01/04/15 to 01/31/15					
BEEF										
		Y	IELD GRADE				TOTAL	% OF	% OF TOTAL	
QUALITY GRADE	#1	#2	#3	#4	#5	QUALITY ONLY	QUALITY GRADED THIS PD	ALL QUALITY GRADED	STEER AND HEIFER OFFERED	
PRIME	139	3,114	15,153	5,660	1,235	46,623	71,924	5.1	4.8	
CHOICE	13,052	84,767	142,894	31,140	3,744	743,728	1,019,325	72.4	67.8	
SELECT	13,891	39,437	31,480	4,041	385	225,214	314,449	22.3	20.9	
STANDARD	0	15	28	10	1	0	55	0.0	0.0	
COMMERCIAL	0	21	128	135	22	0	306	0.0		
UTILITY	4	307	814	338	42	1	1,507	0.1		
CUTTER	0	0	0	0	0	0	0	0.0		
CANNER	0	0	0	0	0	0	0	0.0		
YIELD ONLY	1,467	3,462	4,236	1,135	199					
TOTAL YIELD GRADED THIS										
PERIOD	28,553	131,124	194,734	42,460	5,628					
% OF ALL										
YIELD GRADED	7.1	32.6	48.4	10.5	1.4					

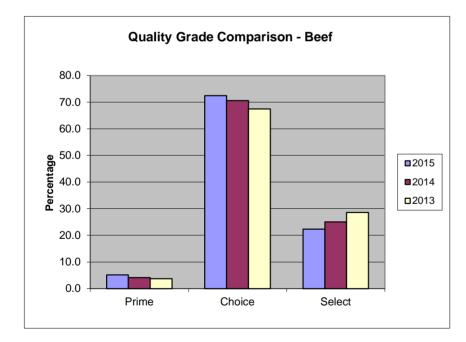
94.2% of Federal Inspected Steer and Heifers offered represents total Steers and Heifers graded.

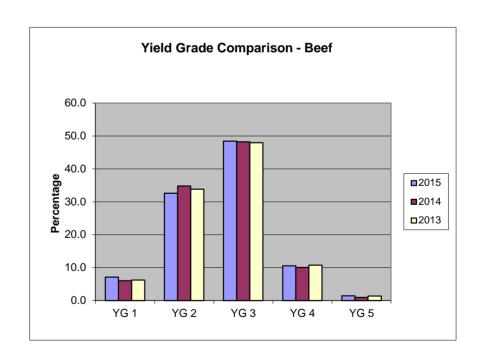
0.6% of Federal Inspected Cows offered represents total Cows graded.

79.0% of Federal Inspected Beef offered represents total Beef (Steers, Heifers, and Cows) graded.

93.5% of Beef Quality graded (Prime, Choice, Select, Standard) of total Steers/Heifers offered.

26.7% of Beef Yield graded (1 - 5) of Steers/Heifers offered.





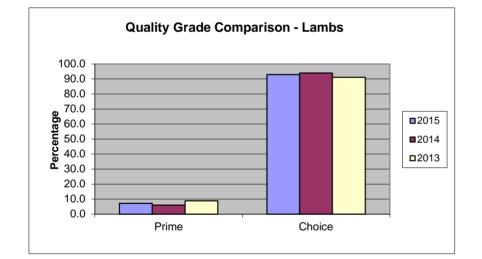
Information Provided By: United States Department of Agriculture Agricultural Marketing Service Livestock, Poultry and Seed Program Quality Assessment Division

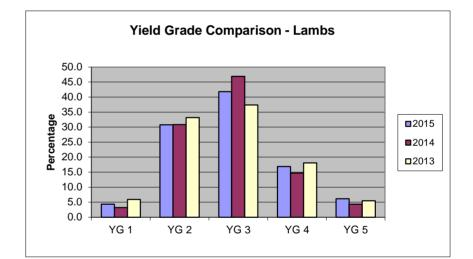
04:19 PM			(POUNDS								
J	F	OUR WEEK	TOTALS	01/04/15 to 01/31/15							
LAMB AND MUTTC	٥N								VEAL AND CA	LF	
QUALITY GRADE	#1	¥2	IELD GRADE #3	#4	#5	QUALITY ONLY	TOTAL QUALITY GRADED THIS PD	% OF ALL QUALITY GRADED	QUALITY GRADE	TOTAL THIS PD	%
									PRIME	98	3.7
PRIME	5	97	210	136	59	0	508	7.1	CHOICE	2,559	96.1
CHOICE	305	2,094	2,764	1,067	377	0	6,607	92.9	GOOD	7	0.3
GOOD	0	0	0	0	0	0	0	0.0	STANDARD	0	0.0
UTILITY	0	0	0	0	0	0	0	0.0	UTILITY	0	0.0
CULL	0	0	0	0	0	0	0	0.0	TOTAL	2,664	100.0
YIELD ONLY TOTAL YIELD GRADED THIS	0	0	0	0	0				40.9% of Federal Veal and Calf offered represents total Veal and Calf graded.		
PERIOD % OF ALL	310	2,192	2,974	1,203	436						
YIELD GRADED	4.4	30.8	41.8	16.9	6.1				TOTAL BULL/E TOTAL PORK	BULLOCK	0 0

NATIONAL SUMMARY OF MEATS GRADED

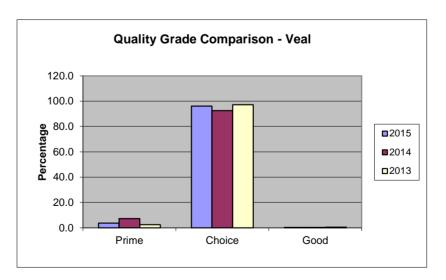
72.8% of Federal Inspected Lamb offered represents total Lambs Graded.

20-Feb-15





Page 2



Information Provided By: United States Department of Agriculture Agricultural Marketing Service Livestock, Poultry and Seed Program Quality Assessment Division

January				(NUMBER	OF HEAD)				01/04/15 to 01/31/15
BEEF									
		Y	IELD GRADE				TOTAL	% OF	% OF TOTAL
QUALITY						QUALITY	QUALITY	ALL	STEER AND
GRADE	#1	#2	#3	#4	#5	ONLY	GRADED THIS PD	QUALITY GRADED	HEIFER OFFERED
PRIME	162	3,627	17,648	6,592	1,438	54,301	83,768	5.1%	4.8
CHOICE	15,201	98,727	166,426	36,268	4,361	866,206	1,187,189	72.4%	67.8
SELECT	16,179	45,932	36,664	4,707	448	262,303	366,233	22.3%	20.9
STANDARD	0	18	33	12	1	0	64	0.0%	0.0
COMMERCIAL	0	32	200	210	35	0	477	0.0%	
UTILITY	6	478	1,268	527	65	2	2,346	0.1%	
CUTTER	0	0	0	0	0	0	0	0.0%	
CANNER	0	0	0	0	0	0	0	0.0%	
YIELD ONLY	1,709	4,032	4,934	1,322	232				
TOTAL YIELD GRADED THIS									
PERIOD	33,257	152,846	227,173	49,638	6,580				
% OF ALL									
YIELD GRADED	7.1%	32.6%	48.4%	10.6%	1.4%				

NATIONAL SUMMARY OF MEATS GRADED

LAMB AND MUTTO	N		VEAL AND CALF								
QUALITY GRADE	#1	<u>YI</u> #2	ELD GRADE #3	#4	#5	QUALITY ONLY	TOTAL QUALITY GRADED THIS PD	% OF ALL QUALITY GRADED	QUALITY GRADE	TOTAL THIS PD	%
									PRIME	570	3.7%
PRIME	73	1,357	2,925	1,902	827	0	7,084	7.1%	CHOICE	14,900	96.1%
CHOICE	4,244	29,190	38,529	14,867	5,248	0	92,078	92.9%	GOOD	39	0.3%
GOOD	0	0	0	0	0	0	0	0.0%	STANDARD	0	0.0%
UTILITY	0	0	0	0	0	0	0	0.0%	UTILITY	0	0.0%
CULL YIELD ONLY	0 0	0 0	0 0	0 0	0 0	0	0	0.0%	TOTAL	15,509	
TOTAL YIELD GRADED THIS PERIOD	4,317	30,547	41,454	16,769	6,075						
% OF ALL YIELD GRADED	4.4%	30.8%	41.8%	16.9%	6.1%				TOTAL BULL/BL TOTAL PORK	ILLOCK	0 0

Information Provided By: United States Department of Agriculture Agricultural Marketing Service Livestock, Poultry and Seed Program Quality Assessment Division