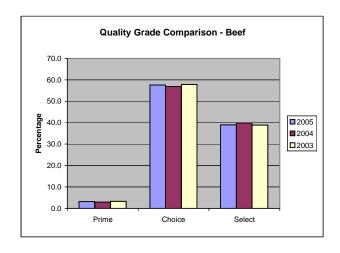
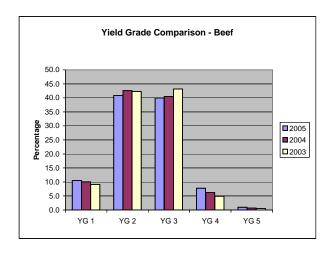
Fiscal Year 2005 TOTALS 10/03/04 TO 10/01/05

BEEF									
			YIELD GRADE	Ē		TOTAL	% OF	% OF TOTAL	
QUALITY						QUALITY	QUALITY	ALL	STEER AND
GRADE	#1	#2	#3	#4	#5	ONLY	GRADED	QUALITY	HEIFER
							THIS PD	GRADED	SLAUGHTER
PRIME	6,161	125,744	294,701	89,694	15,521	72,116	603,938	3.1	2.9
CHOICE	494,772	3,879,605	5,094,718	1,077,756	136,844	435,396	11,119,092	57.6	53.4
SELECT	1,262,507	3,517,324	2,139,162	298,453	30,894	274,278	7,522,617	39.0	36.1
STANDARD	16,549	22,077	6,587	20	2	720	45,955	0.2	0.2
COMMERCIAL	1	243	804	550	166	42	1,805	0.0	
UTILITY	0	421	1,053	546	107	87	2,214	0.0	
CUTTER	0	0	0	0	0	0	0	0.0	
CANNER	0	0	0	0	0	0	0	0.0	
YIELD ONLY	246,947	307,119	149,755	23,442	3,669				
TOTAL YIELD									
GRADED THIS									
PERIOD	2,026,937	7,852,533	7,686,780	1,490,460	187,203				
% OF ALL									
YIELD GRADED	10.5	40.8	39.9	7.7	1.0				

- 96.2% of Federal Inspected Steer and Heifer slaughter represents total Steers and Heifers Graded.
- 0.1% of Federal Inspected Cow slaughter represents total Cows graded.
- 84.1% of Federal Inspected Beef slaughter represents total Beef (Steers, Heifers, and Cows) graded.





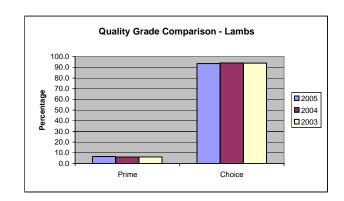
Information Provided By:
United States Department of Agriculture
Agricultural Marketing Service
Livestock and Seed Program
Meat Grading and Certification Branch

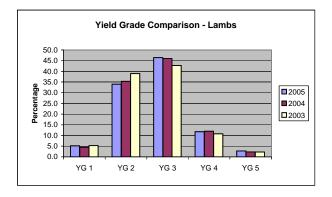
Fiscal Year 2005 TOTALS 10/03/04 TO 10/01/05

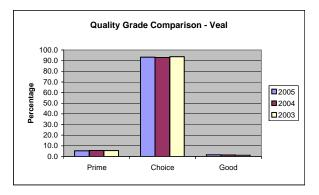
		Y	IELD GRADE				TOTAL	% OF
QUALITY GRADE	#1	#2	#3	#4	#5	QUALITY ONLY	QUALITY GRADED THIS PD	ALL QUALITY GRADED
PRIME	17	2,056	4,348	2,074	678	0	9,173	6.5
CHOICE	7,178	45,599	60,767	14,420	3,163	0	131,128	93.5
GOOD	0	0	0	0	0	0	0	0.0
UTILITY	0	0	0	0	0	0	0	0.0
CULL	0	0	0	0	0	0	0	0.0
YIELD ONLY	0	0	0	0	0			
TOTAL YIELD GRADED THIS PERIOD	7,195	47,655	65,116	16,495	3,840			
% OF ALL YIELD GRADED	5.1	34.0	46.4	11.8	2.7			

VEAL AND CA	ALF	
QUALITY	TOTAL	%
GRADE	THIS PD	
PRIME	3,721	5.3
CHOICE	65,765	93.2
GOOD	1,053	1.5
STANDARD	0	0.0
UTILITY	0	0.0
TOTAL	70,538	100.0
44.8%	of Federal Veal	
and Calf slaug	hter represents	
total Veal and	Calf graded.	
TOTAL BULL/	BULLOCK	0
TOTAL PORK		0

81.8% of Federal Inspected Lamb slaughter represents total Lambs Graded.







Information Provided By:
United States Department of Agriculture
Agricultural Marketing Service
Livestock and Seed Program
Meat Grading and Certification Branch

NATIONAL SUMMARY OF MEATS GRADED (NUMBER OF HEAD)

									10/03/04 TO 10)/01/05	
BEEF											
QUALITY GRADE	#1	#2	YIELD GRADE #3	#4	#5	QUALITY ONLY	TOTAL QUALITY GRADED	% OF ALL QUALITY	% OF TOTAL STEER AND HEIFER		
							THIS PD	GRADED	SLAUGHTER		
PRIME CHOICE	7,804 626,676	159,267 4,913,889	373,267 6,452,945	113,606 1,365,081	19,659 173,326	91,342 551,471	764,945 14,083,388	3.1% 57.6%	2.9 53.4		
SELECT	1,599,085	4,455,025	2,709,452	378,019	39,130	347,399	9,528,110	38.9%	36.1		
STANDARD	20,961	27,962	8,343	25	3	912	58,206	0.2%	0.2		
COMMERCIAL	1	390	1,291	883	266	68	2,899	0.0%			
UTILITY	0	676	1,692	877	172	140	3,557	0.0%			
CUTTER	0	0	0	0	0	0	0	0.0%			
CANNER	0	0	0	0	0	0	0	0.0%			
YIELD ONLY	312,782	388,996	189,679	29,691	4,647						
TOTAL YIELD GRADED THIS											
PERIOD	2,567,309	9,946,205	9,736,669	1,888,182	237,203						
% OF ALL YIELD GRADED	10.5%	40.8%	39.9%	7.7%	0.9%						
YIELD GRADED		40.8%	39.9%	7.7%	0.9%				VEAL AND CAI	_F	
YIELD GRADED			39.9% YIELD GRADE		0.9%		TOTAL	% OF	VEAL AND CAI	_F	
YIELD GRADED LAMB AND MUTT QUALITY					0.9%	QUALITY ONLY	TOTAL QUALITY GRADED THIS PD	% OF ALL QUALITY GRADED	VEAL AND CAI QUALITY GRADE	LF TOTAL THIS PD	%
YIELD GRADED LAMB AND MUTT QUALITY GRADE	ON #1	#2	YIELD GRADE	#4	#5	ONLY	QUALITY GRADED THIS PD	ALL QUALITY GRADED	QUALITY GRADE PRIME	TOTAL THIS PD	5.2
YIELD GRADED LAMB AND MUTT QUALITY GRADE PRIME	ON #1	#2	#3 62,062	#4	#5 9,674	ONLY 0	QUALITY GRADED THIS PD	ALL QUALITY GRADED 6.5%	QUALITY GRADE PRIME CHOICE	TOTAL THIS PD 17,617 311,386	5.2 93.2
LAMB AND MUTT QUALITY GRADE PRIME CHOICE	ON #1 238 102,451	#2 29,338 650,797	#3 62,062 867,279	#4 29,607 205,810	#5 9,674 45,136	ONLY 0 0 0	QUALITY GRADED THIS PD 130,919 1,871,473	ALL QUALITY GRADED 6.5% 93.4%	QUALITY GRADE PRIME CHOICE GOOD	TOTAL THIS PD 17,617 311,386 4,986	5.2 93.2 1.4
LAMB AND MUTT QUALITY GRADE PRIME CHOICE GOOD	#1 238 102,451 0	#2 29,338 650,797 0	#3 #3 62,062 867,279 0	#4 29,607 205,810 0	#5 9,674 45,136 0	ONLY 0 0 0 0 0	QUALITY GRADED THIS PD 130,919 1,871,473 0	ALL QUALITY GRADED 6.5% 93.4% 0.0%	QUALITY GRADE PRIME CHOICE GOOD STANDARD	TOTAL THIS PD 17,617 311,386 4,986 0	5.2 93.2 1.4 0.0
LAMB AND MUTT QUALITY GRADE PRIME CHOICE GOOD JTILITY	#1 238 102,451 0 0	#2 29,338 650,797 0	#3 62,062 867,279 0 0	#4 29,607 205,810 0	#5 9,674 45,136 0	ONLY 0 0 0 0	QUALITY GRADED THIS PD 130,919 1,871,473 0 0	ALL QUALITY GRADED 6.5% 93.4% 0.0% 0.0%	QUALITY GRADE PRIME CHOICE GOOD	TOTAL THIS PD 17,617 311,386 4,986	5.2 93.2 1.4
LAMB AND MUTT QUALITY GRADE PRIME CHOICE GOOD JTILITY	#1 238 102,451 0	#2 29,338 650,797 0 0	#3 62,062 867,279 0 0	#4 29,607 205,810 0 0	#5 9,674 45,136 0 0	ONLY 0 0 0 0 0	QUALITY GRADED THIS PD 130,919 1,871,473 0	ALL QUALITY GRADED 6.5% 93.4% 0.0%	QUALITY GRADE PRIME CHOICE GOOD STANDARD	TOTAL THIS PD 17,617 311,386 4,986 0	5.2 93.2 1.4 0.0
LAMB AND MUTT QUALITY GRADE PRIME CHOICE GOOD UTILITY CULL	#1 238 102,451 0 0	#2 29,338 650,797 0	#3 62,062 867,279 0 0	#4 29,607 205,810 0	#5 9,674 45,136 0	ONLY 0 0 0 0	QUALITY GRADED THIS PD 130,919 1,871,473 0 0	ALL QUALITY GRADED 6.5% 93.4% 0.0% 0.0%	QUALITY GRADE PRIME CHOICE GOOD STANDARD UTILITY	TOTAL THIS PD 17,617 311,386 4,986 0	5.2 93.2 1.4 0.0
LAMB AND MUTT QUALITY GRADE PRIME CHOICE GOOD UTILITY CULL YIELD ONLY TOTAL YIELD GRADED THIS	238 102,451 0 0	#2 29,338 650,797 0 0	#3 62,062 867,279 0 0	#4 29,607 205,810 0 0	#5 9,674 45,136 0 0	ONLY 0 0 0 0	QUALITY GRADED THIS PD 130,919 1,871,473 0 0	ALL QUALITY GRADED 6.5% 93.4% 0.0% 0.0%	QUALITY GRADE PRIME CHOICE GOOD STANDARD UTILITY	TOTAL THIS PD 17,617 311,386 4,986 0	5.2 93.2 1.4 0.0
LAMB AND MUTT QUALITY GRADE PRIME CHOICE GOOD UTILITY CULL YIELD ONLY	#1 238 102,451 0 0	#2 29,338 650,797 0 0	#3 62,062 867,279 0 0	#4 29,607 205,810 0 0	#5 9,674 45,136 0 0	ONLY 0 0 0 0	QUALITY GRADED THIS PD 130,919 1,871,473 0 0	ALL QUALITY GRADED 6.5% 93.4% 0.0% 0.0%	QUALITY GRADE PRIME CHOICE GOOD STANDARD UTILITY	TOTAL THIS PD 17,617 311,386 4,986 0	5.2 93.2 1.4 0.0