15-Aug-14 02:08 PM			٢	IATIONAL SUI (POUND	IEATS GRADED INDS)					
J	uly			06/29/14 to 08/02/14						
BEEF										
_		Y	IELD GRADE				TOTAL	% OF	% OF TOTAL	
QUALITY GRADE	#1	#2	#3	#4	#5	QUALITY ONLY	QUALITY GRADED THIS PD	ALL QUALITY GRADED	STEER AND HEIFER OFFERED	
PRIME	194	4,498	16,379	4,822	659	47,789	74,341	4.1	3.9	
CHOICE	12,867	111,759	176,615	34,041	3,184	911,453	1,249,919	69.3	65.3	
SELECT	24,165	67,700	40,900	5,555	476	339,511	478,307	26.5	25.0	
STANDARD	0	18	50	5	0	144	217	0.0	0.0	
COMMERCIAL	0	21	111	60	6	0	197	0.0		
UTILITY	2	339	728	259	32	0	1,361	0.1		
CUTTER	0	0	0	0	0	0	0	0.0		
CANNER	0	0	0	0	0	0	0	0.0		
YIELD ONLY	3,637	5,164	2,972	518	100					
TOTAL YIELD										
GRADED THIS PERIOD	40,866	189,499	237,754	45,260	4,456					
% OF ALL YIELD GRADED	7.9	36.6	45.9	8.7	0.9					

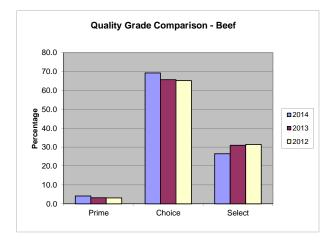
94.8% of Federal Inspected Steer and Heifers offered represents total Steers and Heifers graded.

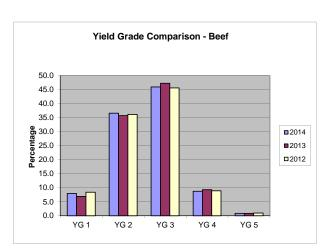
0.5% of Federal Inspected Cows offered represents total Cows graded.

82.4% of Federal Inspected Beef offered represents total Beef (Steers, Heifers, and Cows) graded.

94.2% of Beef Quality graded (Prime, Choice, Select, Standard) of total Steers/Heifers offered.

27.0% of Beef Yield graded (1 - 5) of Steers/Heifers offered.





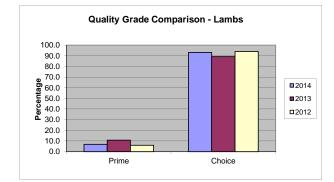
Information Provided By: United States Department of Agriculture Agricultural Marketing Service Livestock, Poultry and Seed Program Quality Assessment Division

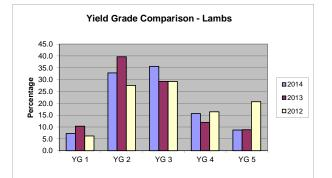
02:08 PM				(POUNDS							
J	uly			F	06/29/14 to 08/02/14						
LAMB AND MUTTO	DN	VEAL AND C									
QUALITY GRADE	#1	#2	IELD GRADE #3	#4	#5	QUALITY ONLY	TOTAL QUALITY GRADED THIS PD	% OF ALL QUALITY GRADED	QUALITY GRADE	TOTAL THIS PD	%
									PRIME	114	3.8
PRIME	2	94	184	170	118	0	567	6.9	CHOICE	2,909	96.0
CHOICE	593	2,606	2,746	1,115	595	0	7,655	93.1	GOOD	5	0.2
GOOD	0	0	0	0	0	0	0	0.0	STANDARD	0	0.0
UTILITY	0	0	0	0	0	0	0	0.0	UTILITY	0	0.0
CULL	0	0	0	0	0	0	0	0.0	TOTAL	3,029	100.0
YIELD ONLY TOTAL YIELD GRADED THIS	0	0	0	0	0				35.8% of Federal Veal and Calf offered represents total Veal and Calf graded.		
PERIOD	595	2,700	2,929	1,285	713					C T	
% OF ALL YIELD GRADED	7.2	32.8	35.6	15.6	8.7				TOTAL BULL/BULLOCK TOTAL PORK		

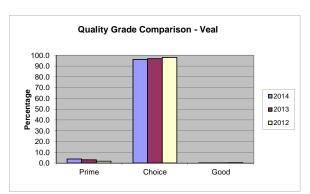
NATIONAL SUMMARY OF MEATS GRADED

63.0% of Federal Inspected Lamb offered represents total Lambs Graded.

15-Aug-14







Information Provided By: United States Department of Agriculture Agricultural Marketing Service Livestock, Poultry and Seed Program Quality Assessment Division Page 2

July									06/29/14 to 08/02/14
BEEF									
		Y	IELD GRADE				TOTAL	% OF	% OF TOTAL
						QUALITY	QUALITY	ALL	STEER AND
GRADE	#1	#2	#3	#4	#5	ONLY	GRADED THIS PD	QUALITY GRADED	HEIFER OFFERED
PRIME	231	5,360	19,518	5,746	785	56,946	88,586	4.1%	3.9
CHOICE	15,333	133,174	210,457	40,564	3,794	1,086,102	1,489,424	69.3%	65.3
SELECT	28,796	80,673	48,737	6,619	567	404,567	569,959	26.5%	25.0
STANDARD	0	21	59	6	0	172	258	0.0%	0.0
COMMERCIAL	0	33	178	96	9	0	316	0.0%	
UTILITY	4	543	1,166	415	51	0	2,179	0.1%	
CUTTER	0	0	0	0	0	0	0	0.0%	
CANNER	0	0	0	0	0	0	0	0.0%	
YIELD ONLY	4,334	6,154	3,541	617	119				
TOTAL YIELD GRADED THIS									
PERIOD	48,698	225,958	283,656	54,063	5,325				
% OF ALL									
YIELD GRADED	7.9%	36.6%	45.9%	8.8%	0.9%				

NATIONAL SUMMARY OF MEATS GRADED

LAMB AND MUTTO	N		VEAL AND CALF								
QUALITY GRADE	#1	YI #2	ELD GRADE #3	#4	#5	QUALITY ONLY	TOTAL QUALITY GRADED THIS PD	% OF ALL QUALITY GRADED	QUALITY GRADE	TOTAL THIS PD	%
									PRIME	712	3.8%
PRIME	29	1,370	2,683	2,481	1,722	0	8,285	6.9%	CHOICE	18,088	96.0%
CHOICE	8,668	38,101	40,141	16,306	8,696	0	111,912	93.1%	GOOD	34	0.2%
GOOD	0	0	0	0	0	0	0	0.0%	STANDARD	0	0.0%
UTILITY	0	0	0	0	0	0	0	0.0%	UTILITY	0	0.0%
CULL	0	0	0	0	0	0	0	0.0%	TOTAL	10.024	
YIELD ONLY	0	0	0	0	0					18,834	
TOTAL YIELD GRADED THIS											
PERIOD	8,697	39,471	42,824	18,787	10,418						
% OF ALL									TOTAL BULL/E	BULLOCK	0
YIELD GRADED	7.2%	32.8%	35.6%	15.6%	8.7%				TOTAL PORK		0

Information Provided By: United States Department of Agriculture Agricultural Marketing Service Livestock, Poultry and Seed Program Quality Assessment Division