17-Jan-06	NATIONAL SUMMARY OF MEATS GRADED	Page 1
09:49 AM	(POUNDS IN THOUSANDS)	

TOTALS

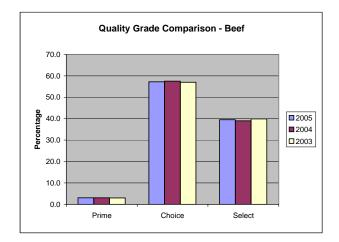
BEEF									
-			YIELD GRADE			TOTAL	% OF	% OF TOTAL	
QUALITY GRADE	#1	#2	#3	#4	#5	QUALITY ONLY	QUALITY GRADED THIS PD	ALL QUALITY GRADED	STEER AND HEIFER SLAUGHTER
PRIME	5,994	124,369	290,808	88,729	15,223	76,539	601,662	3.1	2.9
CHOICE	492,851	3,839,625	5,084,343	1,113,425	144,437	457,820	11,132,501	57.2	52.9
SELECT	1,284,271	3,548,949	2,198,501	326,777	34,529	285,544	7,678,571	39.5	36.5
STANDARD	10,591	13,739	3,913	25	4	383	28,655	0.1	0.1
COMMERCIAL	0	335	1,132	792	224	74	2,557	0.0	
UTILITY	0	658	1,524	824	163	175	3,344	0.0	
CUTTER	0	0	0	0	0	0	0	0.0	
CANNER	0	0	0	0	0	0	0	0.0	
YIELD ONLY	252,143	314,929	154,853	25,431	3,984				
TOTAL YIELD GRADED THIS									
PERIOD	2,045,850	7,842,604	7,735,074	1,556,002	198,563				
% OF ALL									
YIELD GRADED	10.6	40.5	39.9	8.0	1.0				

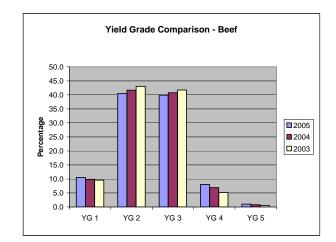
96.0% of Federal Inspected Steer and Heifer slaughter represents total Steers and Heifers Graded.

0.2% of Federal Inspected Cow slaughter represents total Cows graded.

CALENDAR YEAR 2005

84.1% of Federal Inspected Beef slaughter represents total Beef (Steers, Heifers, and Cows) graded.



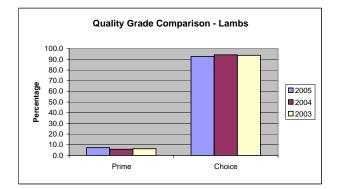


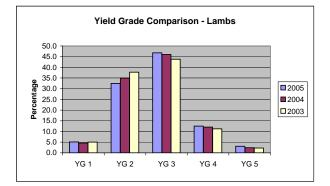
01/02/05 TO 12/31/05

Information Provided By: United States Department of Agriculture Agricultural Marketing Service Livestock and Seed Program Meat Grading and Certification Branch

17-Jan-06 09:49 AM		NATIONAL SUMMARY OF MEATS GRADED (POUNDS IN THOUSANDS)							Page 2										
C	ALENDAR YE	AR YEAR 2005 TOTALS							AR YEAR 2005 TOTALS							01/02/05 TO 12/31/05			
LAMB AND MUTTO	DN								VEAL AND C	ALF									
QUALITY GRADE	#1	Y #2	IELD GRADE #3	#4	#5	QUALITY ONLY	TOTAL QUALITY GRADED THIS PD	% OF ALL QUALITY GRADED	QUALITY GRADE	TOTAL THIS PD	%								
PRIME	14 7,068	2,149 43,235	4,999 60,327	2,297 15,190	776 3,494	0	10,236 129,314	7.3 92.7	PRIME CHOICE GOOD	3,790 66,695 1,091	5.3 93.2 1.5								
GOOD	0	0	0	0	0	0	0	0.0	STANDARD	0	0.0								
CULL	0	0	0	0	0	0	0	0.0	TOTAL	71,576	100.0								
YIELD ONLY TOTAL YIELD GRADED THIS PERIOD	0 7,082	0 45,384	0 65,326	0 17,488	4,271				46.0% of Federal Veal and Calf slaughter represents total Veal and Calf graded.										
% OF ALL YIELD GRADED	5.1	32.5	46.8	12.5	3.1				TOTAL BULL	/BULLOCK	0								

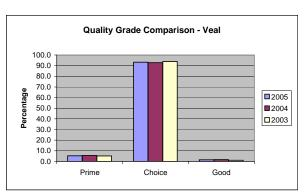
81.5% of Federal Inspected Lamb slaughter represents total Lambs Graded.





TOTAL PORK

0



Information Provided By: United States Department of Agriculture Agricultural Marketing Service Livestock and Seed Program Meat Grading and Certification Branch

## NATIONAL SUMMARY OF MEATS GRADED (NUMBER OF HEAD)

CALENDAR YEAR	2005		01/02/05 TO 12/31/05						
BEEF									
		Ņ	YIELD GRADE				TOTAL	% OF	% OF TOTAL
QUALITY GRADE	#1	#2	#3	#4	#5	QUALITY ONLY	QUALITY GRADED THIS PD	ALL QUALITY GRADED	STEER AND HEIFER SLAUGHTER
PRIME	7,565	156,971	367,040	111,988	19,213	96,603	759,380	3.0%	2.9
CHOICE	622,046	4,846,132	6,417,137	1,405,295	182,299	577,832	14,050,741	57.2%	52.9
SELECT	1,620,926	4,479,260	2,774,809	412,437	43,580	360,396	9,691,408	39.4%	36.5
STANDARD	13,367	17,341	4,939	31	5	484	36,167	0.1%	0.1
COMMERCIAL	0	536	1,813	1,269	359	119	4,096	0.0%	
UTILITY	0	1,054	2,442	1,320	261	280	5,357	0.0%	
CUTTER	0	0	0	0	0	0	0	0.0%	
CANNER	0	0	0	0	0	0	0	0.0%	
YIELD ONLY	318,239	397,484	195,446	32,097	5,028				
TOTAL YIELD GRADED THIS PERIOD	2,582,143	9,898,778	9,763,626	1,964,437	250,745				
% OF ALL	2,002,140	0,000,110	3,7 33,020	1,004,407	200,740				
YIELD GRADED	10.5%	40.4%	39.9%	8.0%	1.0%				
LAMB AND MUTT									VEAL AND CALF

#2	YIELD GRAL	DE #4	#5	QUALITY	TOTAL QUALITY	% OF ALL	QUALITY	TOTAL	%
				ONLY	GRADED THIS PD	QUALITY GRADED	GRADE	THIS PD	/0
					THIS PD	GRADED			
							PRIME	17,462	5.2%
1 30,4	38 70,804	32,538	10,998	0	144,979	7.3%	CHOICE	307,254	93.1%
7 612,3	90 854,488	215,161	49,493	0	1,831,639	92.6%	GOOD	5,026	1.5%
)	0 0	0	0	0	0	0.0%	STANDARD	0	0.0%
)	0 0	0	0	0	0	0.0%	UTILITY	0	0.0%
)	0 0	0	0	0	0	0.0%			
							TOTAL	329,742	
)	0 0	0	0						
642,8	28 925,292	247,699	60,491						
							TOTAL BULL/E	BULLOCK	C
% 32.	5% 46.8%	6 12.5%	3.0%				TOTAL PORK		0
	7 612,3 0 0 0 0 8 642,8	7 612,390 854,488   0 0 0   0 0 0   0 0 0   0 0 0   0 0 0   0 0 0   0 0 0   0 0 0   0 0 0   8 642,828 925,292	7   612,390   854,488   215,161     0   0   0   0     0   0   0   0     0   0   0   0     0   0   0   0     0   0   0   0     0   0   0   0     0   0   0   0     0   0   0   0     0   0   0   0     8   642,828   925,292   247,699	7     612,390     854,488     215,161     49,493       0     0     0     0     0       0     0     0     0     0       0     0     0     0     0       0     0     0     0     0       0     0     0     0     0       0     0     0     0     0       0     0     0     0     0       0     0     0     0     0       0     0     0     0     0       0     0     0     0     0       0     0     0     0     0       0     0     0     0     0       8     642,828     925,292     247,699     60,491	7   612,390   854,488   215,161   49,493   0     0   0   0   0   0   0     0   0   0   0   0   0     0   0   0   0   0   0     0   0   0   0   0   0     0   0   0   0   0   0     0   0   0   0   0   0     0   0   0   0   0   0     0   0   0   0   0   0     0   0   0   0   0   0     0   0   0   0   0   0     0   0   0   0   0   0     0   0   0   0   0   0     13   642,828   925,292   247,699   60,491	7   612,390   854,488   215,161   49,493   0   1,831,639     0   0   0   0   0   0   0     0   0   0   0   0   0   0     0   0   0   0   0   0   0     0   0   0   0   0   0   0     0   0   0   0   0   0   0     0   0   0   0   0   0   0     0   0   0   0   0   0   0     0   0   0   0   0   0   0     0   0   0   0   0   0   0     0   0   0   0   0   0   0     8   642,828   925,292   247,699   60,491   40,491	7   612,390   854,488   215,161   49,493   0   1,831,639   92,6%     0   0   0   0   0   0   0,0%     0   0   0   0   0   0,0%     0   0   0   0   0   0,0%     0   0   0   0   0   0,0%     0   0   0   0   0   0,0%     0   0   0   0   0   0,0%     0   0   0   0   0   0,0%     0   0   0   0   0   0,0%     0   0   0   0   0   0,0%     0   0   0   0   0   0,0%     0   0   0   0   0   0,0%     0   0   0   0   0   0,0%     0   0   0   0   0   0,0%     0   0   0   0   0   0,0%     0   0   0   0   0 <td>1   30,438   70,804   32,538   10,998   0   144,979   7.3%   CHOICE     7   612,390   854,488   215,161   49,493   0   1,831,639   92.6%   GOOD     0   0   0   0   0   0.0%   STANDARD     0   0   0   0   0   0.0%   UTILITY     0   0   0   0   0   0.0%   TOTAL     0   0   0   0   0   0.0%   TOTAL     0   0   0   0   0   0.0%   TOTAL</td> <td>1   30,438   70,804   32,538   10,998   0   144,979   7.3%   CHOICE   307,254     7   612,390   854,488   215,161   49,493   0   1,831,639   92.6%   GOOD   5,026     0   0   0   0   0   0.0%   STANDARD   0     0   0   0   0   0   0.0%   UTILITY   0     0   0   0   0   0   0.0%   TOTAL   329,742     0   0   0   0   0   0   0.0%   TOTAL   329,742     0   0   0   0   0   0   0.0%   TOTAL   329,742     0   0   0   0   0   0   0   0   0   10</td>	1   30,438   70,804   32,538   10,998   0   144,979   7.3%   CHOICE     7   612,390   854,488   215,161   49,493   0   1,831,639   92.6%   GOOD     0   0   0   0   0   0.0%   STANDARD     0   0   0   0   0   0.0%   UTILITY     0   0   0   0   0   0.0%   TOTAL     0   0   0   0   0   0.0%   TOTAL     0   0   0   0   0   0.0%   TOTAL	1   30,438   70,804   32,538   10,998   0   144,979   7.3%   CHOICE   307,254     7   612,390   854,488   215,161   49,493   0   1,831,639   92.6%   GOOD   5,026     0   0   0   0   0   0.0%   STANDARD   0     0   0   0   0   0   0.0%   UTILITY   0     0   0   0   0   0   0.0%   TOTAL   329,742     0   0   0   0   0   0   0.0%   TOTAL   329,742     0   0   0   0   0   0   0.0%   TOTAL   329,742     0   0   0   0   0   0   0   0   0   10

Information Provided By: United States Department of Agriculture Agricultural Marketing Service Livestock and Seed Program Meat Grading and Certification Branch