Page 1

CALENDAR YEAR 2010 TOTALS 01/03/10 TO 01/01/11

BEEF									
			YIELD GRADE			TOTAL	% OF	% OF TOTAL	
QUALITY GRADE	#1	#2	#3	#4	#5	QUALITY ONLY	QUALITY GRADED THIS PD	ALL QUALITY GRADED	STEER AND HEIFER OFFERED
PRIME	3,334	66,540	223,110	78,780	14,550	286,268	672,582	3.3	3.1
CHOICE	361,901	2,622,873	3,471,371	650,776	70,447	5,948,646	13,126,014	64.5	60.9
SELECT	849,492	1,813,251	853,337	95,713	9,495	2,794,696	6,415,983	31.5	29.8
STANDARD	274	363	457	130	10	130,864	132,098	0.6	0.6
COMMERCIAL	1	241	1,287	1,103	251	5	2,888	0.0	
UTILITY	11	1,816	7,437	3,858	628	191	13,941	0.1	
CUTTER	0	0	0	0	0	0	0	0.0	
CANNER	0	0	0	0	0	0	0	0.0	
YIELD ONLY	181,823	187,056	116,689	22,851	3,692				
TOTAL YIELD GRADED THIS									
PERIOD	1,396,835	4,692,140	4,673,687	853,213	99,073				
% OF ALL									
YIELD GRADED	11.9	40.1	39.9	7.3	0.8				

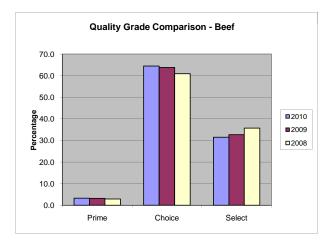
96.8% of Federal Inspected Steer and Heifers offered represents total Steers and Heifers graded.

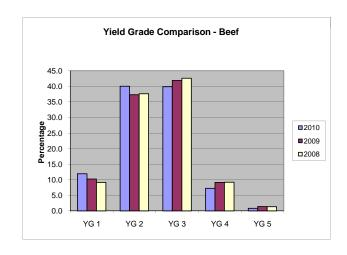
0.4%  $\,$  of Federal Inspected Cows offered represents total Cows graded.

 $82.0\% \ \ \text{of Federal Inspected Beef offered represents total Beef (Steers, Heifers, and Cows) graded.}$ 

 $94.4\% \ \ \text{of Beef Quality graded (Prime, Choice, Select, Standard) of total Steers/Heifers offered.}$ 

54.3% of Beef Yield graded (1 - 5) of Steers/Heifers offered.





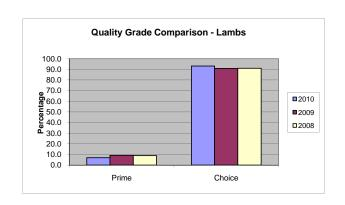
Information Provided By:
United States Department of Agriculture
Agricultural Marketing Service
Livestock and Seed Program
Meat Grading and Certification Branch

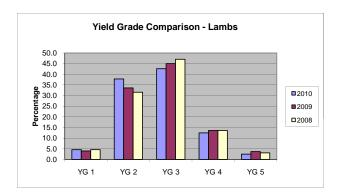
CALENDAR YEAR 2010 TOTALS 01/03/10 TO 01/01/11

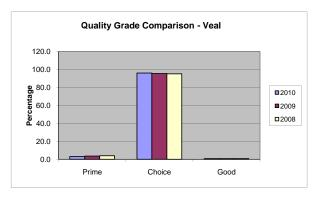
LAMB AND MUTTO	N							
.==		Y	IELD GRADE				TOTAL	% OF
QUALITY						QUALITY	QUALITY	ALL
GRADE	#1	#2	#3	#4	#5	ONLY	GRADED	QUALITY
							THIS PD	GRADED
PRIME	8	1,474	3,307	2,078	557	0	7,423	7.0
CHOICE	4,908	38,693	41,949	11,157	2,091	0	98,799	93.0
GOOD	0	0	0	0	0	0	0	0.0
UTILITY	0	0	0	0	0	0	0	0.0
CULL	0	0	0	0	0	0	0	0.0
YIELD ONLY	0	0	0	0	0			
TOTAL YIELD GRADED THIS								
PERIOD	4,915	40,167	45,257	13,235	2,648			
% OF ALL								
YIELD GRADED	4.6	37.8	42.6	12.5	2.5			

VEAL AND CA	LF	
QUALITY	TOTAL	%
GRADE	THIS PD	
PRIME	1,264	3.1
CHOICE	39,643	96.1
GOOD	365	0.9
STANDARD	0	0.0
UTILITY	0	0.0
TOTAL	41,272	100.0
31.0%	of Federal Veal	
and Calf offere	d represents	
total Veal and 0	Calf graded.	
TOTAL BULL/E	BULLOCK	0
TOTAL PORK		0

73.9% of Federal Inspected Lamb offered represents total Lambs Graded.







Information Provided By:
United States Department of Agriculture
Agricultural Marketing Service
Livestock and Seed Program
Meat Grading and Certification Branch

CALENDAR YEAR 2010 01/03/10 TO 01/01/11

_		,	YIELD GRADE				TOTAL	% OF	% OF TOTA	L		
QUALITY GRADE	#1	#2	#3	#4	#5	QUALITY ONLY	QUALITY GRADED THIS PD	ALL QUALITY GRADED	STEER AN HEIFER OFFEREI			
PRIME CHOICE	4,114 446,617	82,116 3,236,855	275,337 4,283,975	97,222 803,115	17,956 86,938	353,280 7,341,149	830,025 16,198,649	3.3% 64.4%	3 60	9		
SELECT STANDARD	1,048,347 338	2,237,710 448	1,053,092 564	118,118 161	11,718 12	3,448,899 161,498	7,917,884 163,021	31.5% 0.6%	29			
COMMERCIAL UTILITY	1 18	397 2,989	2,119 12,240	1,816 6,350	413 1,033	8 315	4,754 22,945	0.0% 0.1%				
CUTTER	0	0	0	0	0	0	0	0.0%				
CANNER	0	0	0	0	0	0	0	0.0%				
YIELD ONLY	224,386	230,843	144,004	28,200	4,556							
TOTAL YIELD GRADED THIS PERIOD	1,723,821	5,791,358	5,771,331	1,054,982	122,626							
	11.9%	40.0%	39.9%	7.3%	0.8%							
YIELD GRADED		40.0%	39.9%	7.3%	0.8%				VEAL AND (	ALF		
YIELD GRADED  LAMB AND MUTT			39.9% YIELD GRADE		0.8%		TOTAL	% OF				
YIELD GRADED  LAMB AND MUTT					0.8%	QUALITY ONLY	TOTAL QUALITY GRADED THIS PD	% OF ALL QUALITY GRADED	VEAL AND ( QUAL GRA	ΓΥ ΤΟΤΑ		%
YIELD GRADED  LAMB AND MUTTI  QUALITY GRADE	ON #1	#2	YIELD GRADE #3	#4	#5	ONLY	QUALITY GRADED THIS PD	ALL QUALITY GRADED	QUAL GRA ———————————————————————————————————	TY TOTA	PD ,187	3.19
YIELD GRADED  LAMB AND MUTTI  QUALITY GRADE  PRIME	#1 110	#2	YIELD GRADE #3 48,339	#4	#5	ONLY 0	QUALITY GRADED THIS PD	ALL QUALITY GRADED 7.0%	QUAL GRA PRI CHOI	TY TOTA DE THIS I  ME 8 CE 256	,187 ,813	3.19 96.19
% OF ALL YIELD GRADED  LAMB AND MUTTO  QUALITY GRADE  PRIME CHOICE GOOD	ON #1	#2	YIELD GRADE #3	#4	#5	ONLY	QUALITY GRADED THIS PD	ALL QUALITY GRADED	QUAL GRA ———————————————————————————————————	TY TOTA DE THIS I  ME 8 DE 256 DD 2	PD ,187	3.19 96.19 0.99
LAMB AND MUTTO  QUALITY GRADE  PRIME CHOICE GOOD	#1 110 71,730	#2 21,545 565,554	#3 48,339 613,147	#4 30,368 163,079	#5 8,138 30,562	ONLY 0 0 0	QUALITY GRADED THIS PD 108,500 1,444,072	ALL QUALITY GRADED 7.0% 93.0%	QUAL GRA PRI CHOI GOI	TY TOTA DE THIS I  ME 8 DE 256 DD 2	,187 ,813 ,362	3.1° 96.1° 0.9°
LAMB AND MUTTO  QUALITY GRADE  PRIME CHOICE GOOD UTILITY	#1 110 71,730 0	#2 21,545 565,554 0	#3 48,339 613,147 0	#4 30,368 163,079 0	#5 8,138 30,562 0	ONLY  0 0 0	QUALITY GRADED THIS PD 108,500 1,444,072 0	ALL QUALITY GRADED 7.0% 93.0% 0.0%	QUAL GRA PRI CHOI GO STANDA UTIL	TY TOTA DE THIS I  ME 8 DE 256 DD 2 DT TY	,187 ,813 ,362 0	3.1° 96.1° 0.9°
LAMB AND MUTTO  QUALITY GRADE  PRIME CHOICE GOOD UTILITY CULL	#1 #1 110 71,730 0 0	#2 21,545 565,554 0	#3  48,339 613,147 0	#4 30,368 163,079 0	#5 8,138 30,562 0	ONLY  0 0 0 0 0	QUALITY GRADED THIS PD 108,500 1,444,072 0	ALL QUALITY GRADED 7.0% 93.0% 0.0% 0.0%	QUAL GRA PRI CHOI GOI STANDA	TY TOTA DE THIS I  ME 8 DE 256 DD 2 DT TY	,187 ,813 ,362 0	3.1° 96.1° 0.9°
LAMB AND MUTTO  QUALITY GRADE  PRIME CHOICE GOOD UTILITY CULL  YIELD ONLY  TOTAL YIELD GRADED THIS	#1 #1 110 71,730 0 0 0 0	#2 21,545 565,554 0 0	#3  48,339 613,147 0 0 0	#4  30,368 163,079 0 0 0	#5  8,138 30,562 0 0 0	ONLY  0 0 0 0 0	QUALITY GRADED THIS PD 108,500 1,444,072 0	ALL QUALITY GRADED 7.0% 93.0% 0.0% 0.0%	QUAL GRA PRI CHOI GO STANDA UTIL	TY TOTA DE THIS I  ME 8 DE 256 DD 2 DT TY	,187 ,813 ,362 0	3.1° 96.1° 0.9°
LAMB AND MUTTO  QUALITY GRADE  PRIME CHOICE	#1  110 71,730 0 0	#2 21,545 565,554 0 0	#3  48,339 613,147 0 0	#4 30,368 163,079 0 0	#5 8,138 30,562 0 0	ONLY  0 0 0 0 0	QUALITY GRADED THIS PD 108,500 1,444,072 0	ALL QUALITY GRADED 7.0% 93.0% 0.0% 0.0%	QUAL GRA PRI CHOI GO STANDA UTIL	TY TOTA DE THIS I  ME 8 DE 256 DD 2 DT TY	,187 ,813 ,362 0	% 3.19 96.19 0.09 0.09