December
 FIVE WEEK TOTALS
 11/30/14 to 01/03/15

		Y	IELD GRADE				TOTAL	% OF	% OF TOTAL
QUALITY						QUALITY	QUALITY	ALL	STEER AND
GRADE	#1	#2	#3	#4	#5	ONLY	GRADED	QUALITY	HEIFER
							THIS PD	GRADED	OFFERED
PRIME	172	4,039	16,495	6,971	2,144	57,295	87,116	5.4	5.0
CHOICE	13,601	98,526	154,260	39,787	6,805	823,955	1,136,935	70.0	65.4
SELECT	15,625	48,403	36,498	5,636	637	290,423	397,221	24.5	22.9
STANDARD	60	203	354	131	49	85	881	0.1	0.1
COMMERCIAL	0	27	125	106	27	0	285	0.0	
UTILITY	2	295	775	374	61	0	1,508	0.1	
CUTTER	0	0	0	0	0	0	0	0.0	
CANNER	0	0	0	0	0	0	0	0.0	
YIELD ONLY	1,802	4,047	4,490	1,325	268				
TOTAL YIELD GRADED THIS									
PERIOD	31,263	155,540	212,996	54,329	9,992				
% OF ALL									
YIELD GRADED	6.7	33.5	45.9	11.7	2.2				

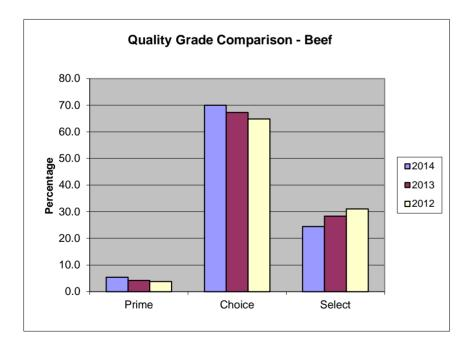
94.0% of Federal Inspected Steer and Heifers offered represents total Steers and Heifers graded.

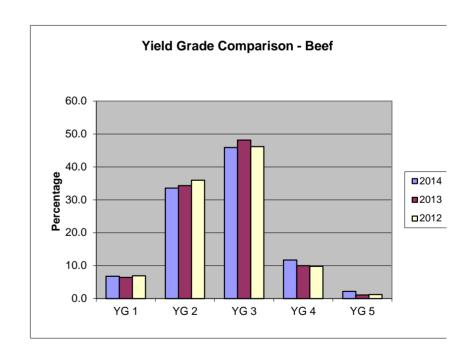
0.6% of Federal Inspected Cows offered represents total Cows graded.

80.1% of Federal Inspected Beef offered represents total Beef (Steers, Heifers, and Cows) graded.

93.3% of Beef Quality graded (Prime, Choice, Select, Standard) of total Steers/Heifers offered.

26.6% of Beef Yield graded (1 - 5) of Steers/Heifers offered.





Information Provided By:
United States Department of Agriculture
Agricultural Marketing Service
Livestock, Poultry and Seed Program
Quality Assessment Division

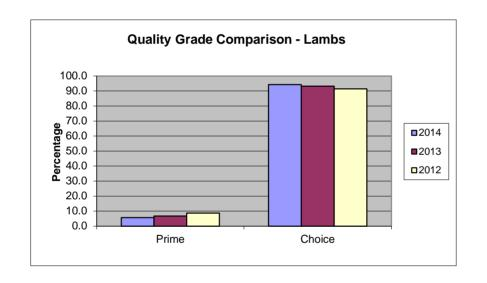
 December
 FIVE WEEK TOTALS
 11/30/14 to 01/03/15

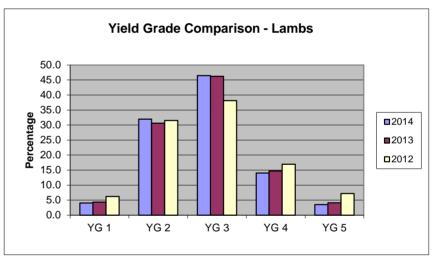
		Y	ELD GRADE				TOTAL	% OF
QUALITY GRADE	#1	#2	#3	#4	#5	QUALITY ONLY	QUALITY GRADED THIS PD	ALL QUALITY GRADED
PRIME	5	90	200	135	49	0	479	5.7
CHOICE	333	2,584	3,688	1,037	242	0	7,883	94.3
GOOD	0	0	0	0	0	0	0	0.0
UTILITY	0	0	0	0	0	0	0	0.0
CULL	0	0	0	0	0	0	0	0.0
YIELD ONLY	0	0	0	0	0			
TOTAL YIELD GRADED THIS PERIOD	338	2,674	3,888	1,173	291			
% OF ALL YIELD GRADED	4.0	32.0	46.5	14.0	3.5			

VEAL AND CA	<u>LF</u>	
QUALITY	TOTAL	%
GRADE	THIS PD	
PRIME	227	6.6
CHOICE	3,196	93.1
GOOD	10	0.3
STANDARD	0	0.0
UTILITY	0	0.0
TOTAL	3,433	100.0
43.9%	of Federal Veal	
and Calf offere	ed represents	
total Veal and	Calf graded.	
TOTAL BULL/	BULLOCK	C

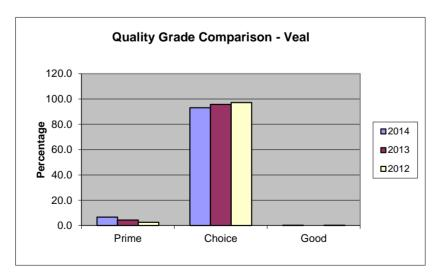
0

67.4% of Federal Inspected Lamb offered represents total Lambs Graded.





TOTAL PORK



Information Provided By:
United States Department of Agriculture
Agricultural Marketing Service
Livestock, Poultry and Seed Program
Quality Assessment Division

NATIONAL SUMMARY OF MEATS GRADED (NUMBER OF HEAD)

									11/30/14 to 01/	03/15	
BEEF											
QUALITY GRADE	#1	#2	TELD GRADE #3	#4	#5	QUALITY ONLY	TOTAL QUALITY GRADED THIS PD	% OF ALL QUALITY GRADED	% OF TOTAL STEER AND HEIFER OFFERED		
PRIME CHOICE SELECT STANDARD	198 15,616 17,939 69	4,637 113,120 55,572 233	18,938 177,109 41,904 406	8,003 45,680 6,471 150	2,462 7,813 731 56	65,782 945,998 333,440 98	100,020 1,305,336 456,057 1,012	5.4% 70.0% 24.4% 0.1%	5.0 65.4 22.9 0.1		
COMMERCIAL UTILITY CUTTER	0 3 0	42 468 0	198 1,227 0	168 593 0	43 97 0	0 0 0	451 2,388 0	0.0% 0.1% 0.0%			
CANNER	0	0	0	0	0	0	0	0.0%			
YIELD ONLY	2,069	4,647	5,155	1,521	308						
TOTAL YIELD GRADED THIS PERIOD	35,894	178,719	244,937	62,586	11,510						
% OF ALL											
YIELD GRADED	6.7%	33.5%	45.9%	11.7%	2.2%						
		33.5%	45.9%	11.7%	2.2%				VEAL AND CA	LF	
LAMB AND MUTTC			45.9%	11.7%	2.2%		TOTAL	% OF	_		
LAMB AND MUTTO QUALITY				#4	2.2% #5	QUALITY ONLY	TOTAL QUALITY GRADED THIS PD	% OF ALL QUALITY GRADED	VEAL AND CAI QUALITY GRADE	LF TOTAL THIS PD	%
LAMB AND MUTTO QUALITY GRADE PRIME	#1 76	#2 1,301	TELD GRADE #3 2,885	#4	#5 713	ONLY 0	QUALITY GRADED THIS PD	ALL QUALITY GRADED 5.7%	QUALITY GRADE PRIME CHOICE	TOTAL THIS PD 1,272 17,895	6.6 ⁶ 93.1 ⁶
LAMB AND MUTTO QUALITY GRADE PRIME CHOICE GOOD	#1 76 4,807 0	#2 1,301 37,334 0	#3 2,885 53,299 0	#4 1,954 14,992 0	#5 713 3,490 0	ONLY 0 0 0 0	QUALITY GRADED THIS PD 6,929 113,922 0	ALL QUALITY GRADED 5.7% 94.3% 0.0%	QUALITY GRADE PRIME CHOICE GOOD STANDARD	TOTAL THIS PD 1,272 17,895 57 0	6.6 ⁶ 93.1 ⁶ 0.3 ⁶ 0.0 ⁶
LAMB AND MUTTO QUALITY GRADE PRIME CHOICE GOOD UTILITY	#1 76 4,807	#2 1,301 37,334	#3 2,885 53,299	#4 1,954 14,992	#5 713 3,490	ONLY 0 0 0	QUALITY GRADED THIS PD 6,929 113,922	ALL QUALITY GRADED 5.7% 94.3%	QUALITY GRADE PRIME CHOICE GOOD STANDARD UTILITY	TOTAL THIS PD 1,272 17,895 57 0	6.6 ⁶ 93.1 ⁶ 0.3 ⁶ 0.0 ⁶
LAMB AND MUTTO QUALITY GRADE PRIME CHOICE GOOD UTILITY CULL	#1 76 4,807 0	1,301 37,334 0	#3 2,885 53,299 0 0	#4 1,954 14,992 0 0	#5 713 3,490 0	ONLY 0 0 0 0 0	QUALITY GRADED THIS PD 6,929 113,922 0 0	ALL QUALITY GRADED 5.7% 94.3% 0.0% 0.0%	QUALITY GRADE PRIME CHOICE GOOD STANDARD	TOTAL THIS PD 1,272 17,895 57 0	6.6 93.1 0.3 0.0
LAMB AND MUTTO QUALITY GRADE PRIME CHOICE GOOD UTILITY CULL YIELD ONLY TOTAL YIELD GRADED THIS PERIOD	#1 76 4,807 0 0	#2 1,301 37,334 0 0	#3 2,885 53,299 0 0 0	#4 1,954 14,992 0 0	#5 713 3,490 0 0	ONLY 0 0 0 0 0	QUALITY GRADED THIS PD 6,929 113,922 0 0	ALL QUALITY GRADED 5.7% 94.3% 0.0% 0.0%	QUALITY GRADE PRIME CHOICE GOOD STANDARD UTILITY	TOTAL THIS PD 1,272 17,895 57 0	% 6.6° 93.1° 0.3° 0.0°